


The Definitive Guide for **Practical Trading Strategies GUY COHEN** OptionEast

The Bible of Options Strategies



The Bible of Options Strategies

The Definitive Guide for Practical Trading Strategies

Guy Cohen

Library of Congress Number: 2004116072

Vice President and Editor-in-Chief: Tim Moore

Executive Editor: Jim Boyd

Editorial Assistant: Kate E. Stephenson

Development Editor: Russ Hall

Marketing Manager: Martin Litkowski

International Marketing Manager: Tim Galligan

Cover Designer: Sandra Schroeder Managing Editor: Gina Kanouse

Senior Project Editor: Sarah Kearns

Copy Editor: Ben Lawson Indexer: Larry Sweazy

Compositor: Interactive Composition Corporation

Manufacturing Buyer: Dan Uhrig



© 2005 by Pearson Education, Inc.

Publishing as FT Press

Upper Saddle River, New Jersey 07458

FT Press offers excellent discounts on this book when ordered in quantity for bulk purchases or special sales. For more information, please contact U.S. Corporate and Government Sales, 1-800-382-3419, corpsales@pearsontechgroup.com. For sales outside the U.S., please contact International Sales at international@pearsoned.com.

Company and product names mentioned herein are the trademarks or registered trademarks of their respective owners.

All rights reserved. No part of this book may be reproduced, in any form or by any means, without permission in writing from the publisher.

Printed in the United States of America

Fourteenth Printing: September 2013

ISBN: 0-13-171066-4

Pearson Education LTD.

Pearson Education Australia PTY, Limited.

Pearson Education Singapore, Pte. Ltd.

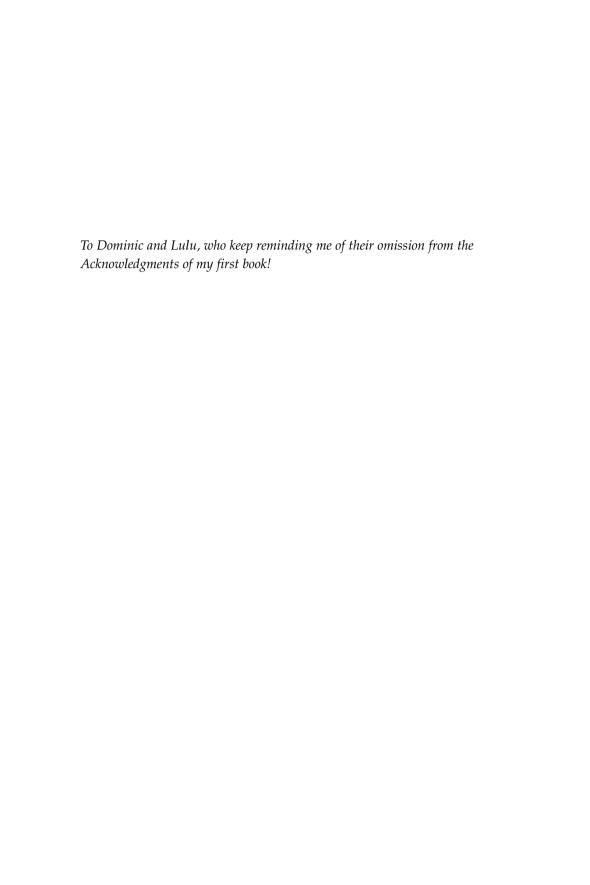
Pearson Education North Asia, Ltd.

Pearson Education Canada, Ltd.

Pearson Educatión de Mexico, S.A. de C.V.

Pearson Education—Japan

Pearson Education Malaysia, Pte. Ltd.







Table of Contents

	Preface xxvii Acknowledgments xxxv About the Author xxxvi
1	The Four Basic Options Strategies
2	Income Strategies
3	Vertical Spreads
4	Volatility Strategies
5	Sideways Strategies
6	Leveraged Strategies
7	Synthetic Strategies
8	Taxation for Stock and Options Traders
	Appendix A Strategy Table
	Index




By Chapter

1	The Four Basic Options Strategies	1
	1.1 Long Call	
	1.2 Short (Naked) Call	9
	1.3 Long Put	
	1.4 Short (Naked) Put	
2	Income Strategies	21
	2.1 Covered Call	
	2.2 Short (Naked) Put—Refer to Chapter 1 (1.4)	28
	2.3 Bull Put Spread	28
	2.4 Bear Call Spread	32
	2.5 Long Iron Butterfly	36
	2.6 Long Iron Condor	41
	2.7 Covered Short Straddle	46
	2.8 Covered Short Strangle	51
	2.9 Calendar Call	57
	2.10 Diagonal Call	63
	2.11 Calendar Put	69
	2.12 Diagonal Put	76
	2.13 Covered Put (Also Known as a Married Put)	84
3	Vertical Spreads	89
	3.1 Bull Call Spread	90
	3.2 Bear Put Spread	94
	3.3 Bull Put Spread—Refer to Chapter 2 (2.3)	
	3.4 Bear Call Spread—Refer to Chapter 2 (2.4)	
	3.5 Bull Call Ladder	99

x	Find Your Strategy By Chapter
•••••	


3.7 Bear Call Ladder 109 3.8 Bear Put Ladder 114 4 Volatility Strategies 119 4.1 Straddle 121 4.2 Strangle 127 4.3 Strip 132 4.4 Strap 137 4.5 Guts 143 4.6 Short Call Butterfly 148 4.7 Short Put Butterfly 152 4.8 Short Call Condor 157 4.9 Short Iron Butterfly 166 4.10 Short Iron Butterfly 166 4.11 Short Iron Condor 170 5 Sideways Strategies 175 5.1 Short Straddle 176 5.2 Short Strangle 180 5.3 Short Guts 184 5.4 Long Call Butterfly 188 5.5 Long Put Butterfly 193 5.6 Long Call Condor 198 5.7 Long Put Condor 203 5.8 Modified Put Butterfly 203 5.9 Modified Put Butterfly 204 5.9 Modified Put Butterfly 212 5.10 Long Iron Butterfly—Refer to Chapter 2 (2.5) 217 5.11 Long Iron Condor—Refer to Chapter 2 (2.6) 2		3.6 Bull Put Ladder
3.8 Bear Put Ladder 114 4 Volatility Strategies 119 4.1 Straddle 121 4.2 Strangle 127 4.3 Strip 132 4.4 Strap 137 4.5 Guts 143 4.6 Short Call Butterfly 148 4.7 Short Put Butterfly 152 4.8 Short Call Condor 157 4.9 Short Put Condor 161 4.10 Short Iron Butterfly 166 4.11 Short Iron Condor 170 5 Sideways Strategies 175 5.1 Short Straddle 176 5.2 Short Strangle 180 5.3 Short Guts 184 5.4 Long Call Butterfly 188 5.5 Long Put Butterfly 193 5.6 Long Call Condor 198 5.7 Long Put Condor 208 5.9 Modified Put Butterfly 208 5.9 Modified Put Butterfly 212 5.10 Long Iron Butterfly 212 5.11 Long Iron Condor—Refer to Chapter 2 (2.5) 217 5.11 Long Iron Condor—Refer to Chapter 2 (2.6) 217		
4 Volatility Strategies 119 4.1 Straddle 121 4.2 Strangle 127 4.3 Strip 132 4.4 Strap 137 4.5 Guts 143 4.6 Short Call Butterfly 148 4.7 Short Put Butterfly 152 4.8 Short Call Condor 157 4.9 Short Put Condor 161 4.10 Short Iron Butterfly 166 4.11 Short Iron Condor 170 5 Sideways Strategies 175 5.1 Short Straddle 176 5.2 Short Strangle 180 5.3 Short Guts 184 5.4 Long Call Butterfly 188 5.5 Long Call Butterfly 193 5.6 Long Call Condor 198 5.7 Long Put Condor 203 5.8 Modified Put Butterfly 208 5.9 Modified Put Butterfly 208 5.9 Modified Put Butterfly 212 <		
4.1 Straddle 121 4.2 Strangle 127 4.3 Strip 132 4.4 Strap 137 4.5 Guts 143 4.6 Short Call Butterfly 148 4.7 Short Put Butterfly 152 4.8 Short Call Condor 157 4.9 Short Put Condor 161 4.10 Short Iron Butterfly 166 4.11 Short Iron Condor 170 5 Sideways Strategies 175 5.1 Short Straddle 176 5.2 Short Strangle 180 5.3 Short Guts 184 5.4 Long Call Butterfly 188 5.5 Long Put Butterfly 193 5.6 Long Call Condor 198 5.7 Long Put Condor 203 5.8 Modified Call Butterfly 208 5.9 Modified Put Butterfly 212 5.10 Long Iron Butterfly—Refer to Chapter 2 (2.5) 217 5.11 Long Iron Condor—Refer to Chapter 2 (2.6) 217 6 Leveraged Strategies 219		3.0 Deat 1 at Laudet
4.2 Strangle 127 4.3 Strip 132 4.4 Strap 137 4.5 Guts 143 4.6 Short Call Butterfly 148 4.7 Short Put Butterfly 152 4.8 Short Call Condor 157 4.9 Short Put Condor 161 4.10 Short Iron Butterfly 166 4.11 Short Iron Condor 170 5 Sideways Strategies 175 5.1 Short Straddle 176 5.2 Short Strangle 180 5.3 Short Guts 184 5.4 Long Call Butterfly 188 5.5 Long Put Butterfly 193 5.6 Long Call Condor 198 5.7 Long Put Condor 203 5.8 Modified Call Butterfly 208 5.9 Modified Put Butterfly 212 5.10 Long Iron Butterfly—Refer to Chapter 2 (2.5) 217 5.11 Long Iron Condor—Refer to Chapter 2 (2.6) 217 6 Leveraged Strategies 219 6.1 Call Ratio Backspread 219	4	Volatility Strategies
4.3 Strip .132 4.4 Strap .137 4.5 Guts .143 4.6 Short Call Butterfly .148 4.7 Short Put Butterfly .152 4.8 Short Call Condor .157 4.9 Short Put Condor .161 4.10 Short Iron Butterfly .166 4.11 Short Iron Condor .170 5 Sideways Strategies .175 5.1 Short Straddle .176 5.2 Short Strangle .180 5.3 Short Guts .184 5.4 Long Call Butterfly .188 5.5 Long Put Butterfly .193 5.6 Long Call Condor .198 5.7 Long Put Condor .203 5.8 Modified Call Butterfly .203 5.9 Modified Put Butterfly .212 5.10 Long Iron Butterfly—Refer to Chapter 2 (2.5) .217 5.11 Long Iron Condor—Refer to Chapter 2 (2.6) .217 6 Leveraged Strategies .219		4.1 Straddle
4.4 Strap 137 4.5 Guts 143 4.6 Short Call Butterfly 148 4.7 Short Put Butterfly 152 4.8 Short Call Condor 157 4.9 Short Put Condor 161 4.10 Short Iron Butterfly 166 4.11 Short Iron Condor 170 5 Sideways Strategies 175 5.1 Short Straddle 176 5.2 Short Strangle 180 5.3 Short Guts 184 5.4 Long Calls 184 5.5 Long Put Butterfly 188 5.5 Long Put Butterfly 193 5.6 Long Call Condor 198 5.7 Long Put Condor 203 5.8 Modified Call Butterfly 208 5.9 Modified Put Butterfly 212 5.10 Long Iron Butterfly—Refer to Chapter 2 (2.6) 217 5.11 Long Iron Condor—Refer to Chapter 2 (2.6) 217 6 Leveraged Strategies 219 6.1 Call Ratio Backspread 219		4.2 Strangle
4.5 Guts 143 4.6 Short Call Butterfly 148 4.7 Short Put Butterfly 152 4.8 Short Call Condor 157 4.9 Short Put Condor 161 4.10 Short Iron Butterfly 166 4.11 Short Iron Condor 170 5 Sideways Strategies 175 5.1 Short Straddle 176 5.2 Short Strangle 180 5.3 Short Guts 184 5.4 Long Call Butterfly 188 5.5 Long Put Butterfly 193 5.6 Long Call Condor 198 5.7 Long Put Condor 203 5.8 Modified Call Butterfly 208 5.9 Modified Put Butterfly 212 5.10 Long Iron Butterfly—Refer to Chapter 2 (2.5) 217 5.11 Long Iron Condor—Refer to Chapter 2 (2.6) 217 6 Leveraged Strategies 219 6.1 Call Ratio Backspread 219		4.3 Strip
4.6 Short Call Butterfly 148 4.7 Short Put Butterfly 152 4.8 Short Call Condor 157 4.9 Short Put Condor 161 4.10 Short Iron Butterfly 166 4.11 Short Iron Condor 170 5 Sideways Strategies 175 5.1 Short Straddle 176 5.2 Short Strangle 180 5.3 Short Guts 184 5.4 Long Call Butterfly 188 5.5 Long Put Butterfly 193 5.6 Long Call Condor 198 5.7 Long Put Condor 203 5.8 Modified Call Butterfly 208 5.9 Modified Put Butterfly 212 5.10 Long Iron Butterfly—Refer to Chapter 2 (2.5) 217 5.11 Long Iron Condor—Refer to Chapter 2 (2.6) 217 6 Leveraged Strategies 219 6.1 Call Ratio Backspread 219		4.4 Strap
4.7 Short Put Butterfly 152 4.8 Short Call Condor 157 4.9 Short Put Condor 161 4.10 Short Iron Butterfly 166 4.11 Short Iron Condor 170 5 Sideways Strategies 175 5.1 Short Straddle 176 5.2 Short Strangle 180 5.3 Short Guts 184 5.4 Long Call Butterfly 188 5.5 Long Put Butterfly 193 5.6 Long Call Condor 198 5.7 Long Put Condor 203 5.8 Modified Call Butterfly 208 5.9 Modified Put Butterfly 212 5.10 Long Iron Butterfly—Refer to Chapter 2 (2.5) 217 5.11 Long Iron Condor—Refer to Chapter 2 (2.6) 217 6 Leveraged Strategies 219 6.1 Call Ratio Backspread 219		4.5 Guts
4.8 Short Call Condor 157 4.9 Short Put Condor 161 4.10 Short Iron Butterfly 166 4.11 Short Iron Condor 170 5 Sideways Strategies 175 5.1 Short Straddle 176 5.2 Short Strangle 180 5.3 Short Guts 184 5.4 Long Call Butterfly 188 5.5 Long Put Butterfly 193 5.6 Long Call Condor 198 5.7 Long Put Condor 203 5.8 Modified Call Butterfly 208 5.9 Modified Put Butterfly 212 5.10 Long Iron Butterfly—Refer to Chapter 2 (2.5) 217 5.11 Long Iron Condor—Refer to Chapter 2 (2.6) 217 6 Leveraged Strategies 219 6.1 Call Ratio Backspread 219		4.6 Short Call Butterfly 148
4.9 Short Put Condor 161 4.10 Short Iron Butterfly 166 4.11 Short Iron Condor 170 5 Sideways Strategies 175 5.1 Short Straddle 176 5.2 Short Strangle 180 5.3 Short Guts 184 5.4 Long Call Butterfly 188 5.5 Long Put Butterfly 193 5.6 Long Call Condor 198 5.7 Long Put Condor 203 5.8 Modified Call Butterfly 208 5.9 Modified Put Butterfly 212 5.10 Long Iron Butterfly—Refer to Chapter 2 (2.5) 217 5.11 Long Iron Condor—Refer to Chapter 2 (2.6) 217 6 Leveraged Strategies 219 6.1 Call Ratio Backspread 219		4.7 Short Put Butterfly
4.10 Short Iron Butterfly 166 4.11 Short Iron Condor 170 5 Sideways Strategies 175 5.1 Short Straddle 176 5.2 Short Strangle 180 5.3 Short Guts 184 5.4 Long Call Butterfly 188 5.5 Long Put Butterfly 193 5.6 Long Call Condor 198 5.7 Long Put Condor 203 5.8 Modified Call Butterfly 208 5.9 Modified Put Butterfly 212 5.10 Long Iron Butterfly—Refer to Chapter 2 (2.5) 217 5.11 Long Iron Condor—Refer to Chapter 2 (2.6) 217 6 Leveraged Strategies 219 6.1 Call Ratio Backspread 219		4.8 Short Call Condor
4.11 Short Iron Condor 170 5 Sideways Strategies 175 5.1 Short Straddle 176 5.2 Short Strangle 180 5.3 Short Guts 184 5.4 Long Call Butterfly 188 5.5 Long Put Butterfly 193 5.6 Long Call Condor 198 5.7 Long Put Condor 203 5.8 Modified Call Butterfly 208 5.9 Modified Put Butterfly 212 5.10 Long Iron Butterfly—Refer to Chapter 2 (2.5) 217 5.11 Long Iron Condor—Refer to Chapter 2 (2.6) 217 6 Leveraged Strategies 219 6.1 Call Ratio Backspread 219		4.9 Short Put Condor
5 Sideways Strategies 175 5.1 Short Straddle 176 5.2 Short Strangle 180 5.3 Short Guts 184 5.4 Long Call Butterfly 188 5.5 Long Put Butterfly 193 5.6 Long Call Condor 198 5.7 Long Put Condor 203 5.8 Modified Call Butterfly 208 5.9 Modified Put Butterfly 212 5.10 Long Iron Butterfly—Refer to Chapter 2 (2.5) 217 5.11 Long Iron Condor—Refer to Chapter 2 (2.6) 217 6 Leveraged Strategies 219 6.1 Call Ratio Backspread 219		4.10 Short Iron Butterfly
5.1 Short Straddle 176 5.2 Short Strangle 180 5.3 Short Guts 184 5.4 Long Call Butterfly 188 5.5 Long Put Butterfly 193 5.6 Long Call Condor 198 5.7 Long Put Condor 203 5.8 Modified Call Butterfly 208 5.9 Modified Put Butterfly 212 5.10 Long Iron Butterfly—Refer to Chapter 2 (2.5) 217 5.11 Long Iron Condor—Refer to Chapter 2 (2.6) 217 6 Leveraged Strategies 219 6.1 Call Ratio Backspread 219		4.11 Short Iron Condor 170
5.1 Short Straddle 176 5.2 Short Strangle 180 5.3 Short Guts 184 5.4 Long Call Butterfly 188 5.5 Long Put Butterfly 193 5.6 Long Call Condor 198 5.7 Long Put Condor 203 5.8 Modified Call Butterfly 208 5.9 Modified Put Butterfly 212 5.10 Long Iron Butterfly—Refer to Chapter 2 (2.5) 217 5.11 Long Iron Condor—Refer to Chapter 2 (2.6) 217 6 Leveraged Strategies 219 6.1 Call Ratio Backspread 219	_	
5.2 Short Strangle 180 5.3 Short Guts 184 5.4 Long Call Butterfly 188 5.5 Long Put Butterfly 193 5.6 Long Call Condor 198 5.7 Long Put Condor 203 5.8 Modified Call Butterfly 208 5.9 Modified Put Butterfly 212 5.10 Long Iron Butterfly—Refer to Chapter 2 (2.5) 217 5.11 Long Iron Condor—Refer to Chapter 2 (2.6) 217 6 Leveraged Strategies 219 6.1 Call Ratio Backspread 219	5	,
5.3 Short Guts 184 5.4 Long Call Butterfly 188 5.5 Long Put Butterfly 193 5.6 Long Call Condor 198 5.7 Long Put Condor 203 5.8 Modified Call Butterfly 208 5.9 Modified Put Butterfly 212 5.10 Long Iron Butterfly—Refer to Chapter 2 (2.5) 217 5.11 Long Iron Condor—Refer to Chapter 2 (2.6) 217 6 Leveraged Strategies 219 6.1 Call Ratio Backspread 219		
5.4 Long Call Butterfly 188 5.5 Long Put Butterfly 193 5.6 Long Call Condor 198 5.7 Long Put Condor 203 5.8 Modified Call Butterfly 208 5.9 Modified Put Butterfly 212 5.10 Long Iron Butterfly—Refer to Chapter 2 (2.5) 217 5.11 Long Iron Condor—Refer to Chapter 2 (2.6) 217 6 Leveraged Strategies 219 6.1 Call Ratio Backspread 219		G .
5.5 Long Put Butterfly 193 5.6 Long Call Condor 198 5.7 Long Put Condor 203 5.8 Modified Call Butterfly 208 5.9 Modified Put Butterfly 212 5.10 Long Iron Butterfly—Refer to Chapter 2 (2.5) 217 5.11 Long Iron Condor—Refer to Chapter 2 (2.6) 217 6 Leveraged Strategies 219 6.1 Call Ratio Backspread 219		
5.6 Long Call Condor 198 5.7 Long Put Condor 203 5.8 Modified Call Butterfly 208 5.9 Modified Put Butterfly 212 5.10 Long Iron Butterfly—Refer to Chapter 2 (2.5) 217 5.11 Long Iron Condor—Refer to Chapter 2 (2.6) 217 6 Leveraged Strategies 219 6.1 Call Ratio Backspread 219		, ,
5.7 Long Put Condor 203 5.8 Modified Call Butterfly 208 5.9 Modified Put Butterfly 212 5.10 Long Iron Butterfly—Refer to Chapter 2 (2.5) 217 5.11 Long Iron Condor—Refer to Chapter 2 (2.6) 217 6 Leveraged Strategies 219 6.1 Call Ratio Backspread 219		
5.8 Modified Call Butterfly 208 5.9 Modified Put Butterfly 212 5.10 Long Iron Butterfly—Refer to Chapter 2 (2.5) 217 5.11 Long Iron Condor—Refer to Chapter 2 (2.6) 217 6 Leveraged Strategies 219 6.1 Call Ratio Backspread 219		
5.9 Modified Put Butterfly		5.6 Long Call Condor 198
5.10 Long Iron Butterfly—Refer to Chapter 2 (2.5) 217 5.11 Long Iron Condor—Refer to Chapter 2 (2.6) 217 6 Leveraged Strategies 219 6.1 Call Ratio Backspread 219		5.6 Long Call Condor 198 5.7 Long Put Condor 203
5.11 Long Iron Condor—Refer to Chapter 2 (2.6)		5.6 Long Call Condor 198 5.7 Long Put Condor 203 5.8 Modified Call Butterfly 208
6 Leveraged Strategies		5.6 Long Call Condor 198 5.7 Long Put Condor 203 5.8 Modified Call Butterfly 208 5.9 Modified Put Butterfly 212
6.1 Call Ratio Backspread		5.6 Long Call Condor 198 5.7 Long Put Condor 203 5.8 Modified Call Butterfly 208 5.9 Modified Put Butterfly 212 5.10 Long Iron Butterfly—Refer to Chapter 2 (2.5) 217
6.1 Call Ratio Backspread		5.6 Long Call Condor 198 5.7 Long Put Condor 203 5.8 Modified Call Butterfly 208 5.9 Modified Put Butterfly 212 5.10 Long Iron Butterfly—Refer to Chapter 2 (2.5) 217
,	6	5.6 Long Call Condor 198 5.7 Long Put Condor 203 5.8 Modified Call Butterfly 208 5.9 Modified Put Butterfly 212 5.10 Long Iron Butterfly—Refer to Chapter 2 (2.5) 217 5.11 Long Iron Condor—Refer to Chapter 2 (2.6) 217
6.2 Put Ratio Backspread	6	5.6 Long Call Condor 198 5.7 Long Put Condor 203 5.8 Modified Call Butterfly 208 5.9 Modified Put Butterfly 212 5.10 Long Iron Butterfly—Refer to Chapter 2 (2.5) 217 5.11 Long Iron Condor—Refer to Chapter 2 (2.6) 217 Leveraged Strategies 219
•	6	5.6 Long Call Condor 198 5.7 Long Put Condor 203 5.8 Modified Call Butterfly 208 5.9 Modified Put Butterfly 212 5.10 Long Iron Butterfly—Refer to Chapter 2 (2.5) 217 5.11 Long Iron Condor—Refer to Chapter 2 (2.6) 217 Leveraged Strategies 219 6.1 Call Ratio Backspread 219
6.4 Ratio Put Spread	6	5.6 Long Call Condor 198 5.7 Long Put Condor 203 5.8 Modified Call Butterfly 208 5.9 Modified Put Butterfly 212 5.10 Long Iron Butterfly—Refer to Chapter 2 (2.5) 217 5.11 Long Iron Condor—Refer to Chapter 2 (2.6) 217 Leveraged Strategies 219

7	Synthetic Strategies	9
	7.1 Collar	
	7.2 Synthetic Call	
	7.3 Synthetic Put	
	7.4 Long Call Synthetic Straddle25	
	7.5 Long Put Synthetic Straddle25	
	7.6 Short Call Synthetic Straddle	
	7.7 Short Put Synthetic Straddle	
	7.8 Long Synthetic Future	
	7.9 Short Synthetic Future	
	7.10 Long Combo	
	7.11 Short Combo	
	7.12 Long Box	
8	Taxation for Stock and Options Traders	3
	8.1 Tax on Stocks	
	8.2 Tax on Options	
	Appendix A Strategy Table	3
	Appendix B Glossary	
	Index 33	

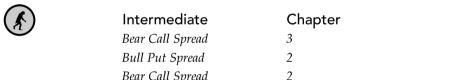


By Proficiency

The following strategies are appropriate for novice traders:



The following strategies are appropriate for intermediate traders:



Bear Call Spread	3	99
Bull Put Spread	2	28
Bear Call Spread	2	32
Bull Put Spread	3	99
Calendar Call	2	57
Collar	7	240
Diagonal Call	2	63
Long Call Butterfly	5	188
Long Iron Butterfly	2 and 5	36, 217
Long Iron Condor	2 and 5	41, 217
Long Put Butterfly	5	193
Short (Naked) Put	1 and 2	16, 28
Short Call Butterfly	4	148
Short Put Butterfly	4	152
Straddle	4	121
Strangle	4	127

Page

The following strategies are appropriate for advanced traders:



Advanced	Chapter	Page
Bear Call Ladder	3	109
Bear Put Ladder	3	114
Bull Call Ladder	3	99
Bull Put Ladder	3	104
Calendar Put	2	69
Call Ratio Backspread	6	219
Covered Put	2	84
Covered Short Straddle	2	46
Covered Short Strangle	2	51
Diagonal Put	2	76
Long Call Condor	5	198
Long Put Condor	5	203
Short (Naked) Call	1	9
Put Ratio Backspread	6	224
Short Call Condor	4	157
Short Iron Butterfly	4	166
Short Iron Condor	4	170
Short Put Condor	4	161
Short Straddle	5	176
Short Strangle	5	180

The following strategies are appropriate for expert traders:



Expert	Chapter	Page
Guts	4	143
Long Box	7	286
Long Call Synthetic Straddle	7	254
Long Combo	7	278
Long Put Synthetic Straddle	7	258
Long Synthetic Future	7	271
Modified Call Butterfly	5	208
Modified Put Butterfly	5	212
Ratio Call Spread	6	229
Ratio Put Spread	6	233
Short Call Synthetic Straddle	7	263
Short Combo	7	282

	Find Your Strategy By Proficiency	χv
5	184	
7	267	
7	275	
4	137	
4	132	
	7 7	5 184 7 267 7 275 4 137

By Direction

The following strategies are bullish:



Bullish	Chapter	Page
Bear Call Ladder	3	109
Bull Call Spread	3	90
Bull Put Spread	2 and 3	28,99
Calendar Call	2	57
Calendar Put	2	69
Call Ratio Backspread	6	219
Collar	7	240
Covered Call	2	23
Covered Short Straddle	2	46
Covered Short Strangle	2	51
Diagonal Call	2	63
Diagonal Put	2	76
Long Call	1	5
Long Combo	7	278
Long Synthetic Future	7	271
Modified Call Butterfly	5	208
Modified Put Butterfly	5	212
Short (Naked) Put	1 and 2	16, 28
Ratio Put Spread	6	233
Strap	4	137
Synthetic Call	7	246

The following strategies are bearish:



Bearish	Chapter	Page
Bear Call Spread	2 and 3	32, 99
Bear Put Spread	3	94

Bull Put Ladder	3	104
Covered Put	2	84
Long Put	1	12
Short (Naked) Call	1	9
Put Ratio Backspread	6	224
Ratio Call Spread	6	229
Short Combo	7	282
Short Synthetic Future	7	275
Strip	4	132
Sunthetic Put	7	250

The following strategies are direction neutral:



Direction Neutral	Chapter	Page
Bear Put Ladder	3	114
Bull Call Ladder	3	99
Guts	4	143
Long Box	7	286
Long Call Butterfly	5	188
Long Call Condor	5	198
Long Call Synthetic Straddle	7	254
Long Iron Butterfly	2 and 5	36, 217
Long Iron Condor	2 and 5	41, 217
Long Put Butterfly	5	193
Long Put Condor	5	203
Long Put Synthetic Straddle	7	258
Short Call Butterfly	4	148
Short Call Condor	4	157
Short Call Synthetic Straddle	7	263
Short Guts	5	184
Short Iron Butterfly	4	166
Short Iron Condor	4	170
Short Put Butterfly	4	152
Short Put Condor	4	161
Short Put Synthetic Straddle	7	267
Short Straddle	5	176
Short Strangle	5	180
Straddle	4	121
Strangle	4	127

By Volatility

The following strategies benefit from high volatility once you are in the trade:



High Volatility	Chapter	Page
Bear Call Ladder	3	109
Bull Put Ladder	3	104
Calendar Call	2	57
Call Ratio Backspread	6	219
Collar	7	240
Diagonal Call	2	63
Guts	4	143
Long Box	7	286
Long Call Synthetic Straddle	7	254
Long Put Synthetic Straddle	7	258
Put Ratio Backspread	6	224
Short Call Butterfly	4	148
Short Call Condor	4	157
Short Iron Butterfly	2 and 4	166
Short Iron Condor	2 and 4	170
Short Put Butterfly	4	152
Short Put Condor	4	161
Straddle	4	121
Strangle	4	127
Strap	4	137
Strip	4	132

The following strategies benefit from low volatility once you are in the trade:



Low Volatility	Chapter	Page
Bear Call Ladder	3	109
Bull Call Ladder	3	99
Long Call Butterfly	5	188
Long Call Condor	5	198
Long Iron Butterfly	2 and 5	36, 217
Long Iron Condor	2 and 5	41, 217
Long Put Butterfly	5	193
Long Put Condor	5	203
Modified Call Butterfly	5	208
Modified Put Butterfly	5	212
Ratio Call Spread	6	229
Ratio Put Spread	6	233
Short Call Synthetic Straddle	7	263
Short Guts	5	184
Short Put Synthetic Straddle	7	267
Short Straddle	5	176
Short Strangle	5	180

By Risk / Reward

The following strategies have a capped risk profile:



Capped Risk	Chapter	Page
Bear Call Spread	2 and 3	32, 99
Bear Call Ladder	3	109
Bear Put Spread	3	94
Bull Call Spread	3	90
Bull Put Spread	2 and 3	28, 99
Bull Put Ladder	3	104
Calendar Call	2	57
Calendar Put	2	69
Call Ratio Backspread	6	219
Collar	7	240
Covered Call	2	23
Diagonal Call	2	63
Diagonal Put	2	76
Guts	4	143
Long Box	7	286
Long Call	1	5
Long Call Butterfly	5	188
Long Call Condor	5	198
Long Call Synthetic Straddle	7	254
Long Iron Butterfly	2 and 5	36, 217
Long Iron Condor	2 and 5	41, 217
Long Put	1	12
Long Put Butterfly	5	193
Long Put Condor	5	203
Long Put Synthetic Straddle	7	258

Modified Call Butterfly	5	208
Modified Put Butterfly	5	212
Short (Naked) Put	1 and 2	16, 28
Put Ratio Backspread	6	224
Short Call Butterfly	4	148
Short Call Condor	4	157
Short Iron Butterfly	4	166
Short Iron Condor	4	170
Short Put Butterfly	4	152
Short Put Condor	4	161
Straddle	4	121
Strangle	4	127
Strap	4	137
Strip	4	132
Synthetic Call	7	246
Synthetic Put	7	250

The following strategies have an uncapped risk profile:



Uncapped Risk	Chapter	Page
Bear Put Ladder	3	114
Bull Call Ladder	3	99
Covered Put	2	84
Covered Short Straddle	2	46
Covered Short Strangle	2	51
Long Combo	7	278
Long Synthetic Future	7	271
Short (Naked) Call	1	9
Ratio Call Spread	6	229
Ratio Put Spread	6	233
Short Call Synthetic Straddle	7	263
Short Combo	7	282
Short Guts	5	184
Short Put Synthetic Straddle	7	267
Short Straddle	5	176
Short Strangle	5	180
Short Synthetic Future	7	275

The following strategies offer only a capped reward profile:



Capped Reward	Chapter	Page
Bear Call Spread	2 and 3	32, 99
Bear Put Spread	3	94
Bear Put Ladder	3	114
Bull Call Spread	3	90
Bull Call Ladder	3	99
Bull Put Spread	2 and 3	28,99
Calendar Call	2	57
Calendar Put	2	69
Collar	7	240
Covered Call	2	23
Covered Put	2	84
Covered Short Straddle	2	46
Covered Short Strangle	2	51
Diagonal Call	2	63
Diagonal Put	2	76
Long Box	7	286
Long Call Butterfly	5	188
Long Call Condor	5	198
Long Iron Butterfly	2 and 5	36, 217
Long Iron Condor	2 and 5	41, 217
Long Put Butterfly	5	193
Long Put Condor	5	203
Modified Call Butterfly	5	208
Modified Put Butterfly	5	212
Short (Naked) Call	1	9
Short (Naked) Put	1 and 2	16, 28
Ratio Call Spread	6	229
Ratio Put Spread	6	233
Short Call Butterfly	4	148
Short Call Condor	4	157
Short Call Synthetic Straddle	7	263
Short Guts	5	184
Short Iron Butterfly	4	166
Short Iron Condor	4	170
Short Put Butterfly	4	152

Short Put Condor	4	1	61
Short Put Synthetic Straddle	7	2	267
Short Straddle	5	1	176
Short Strangle	5	1	80

The following strategies offer an uncapped reward potential:



Uncapped Reward	Chapter	Page
Bear Call Ladder	3	109
Bull Put Ladder	3	114
Call Ratio Backspread	6	219
Guts	4	143
Long Call	1	5
Long Call Synthetic Straddle	7	254
Long Combo	7	278
Long Put	1	12
Long Put Synthetic Straddle	7	258
Long Synthetic Future	7	271
Put Ratio Backspread	6	224
Short Combo	7	282
Short Synthetic Future	7	275
Straddle	4	121
Strangle	4	127
Strap	4	137
Strip	4	132
Synthetic Call	7	246
Synthetic Put	7	250

By Type

The following strategies enable to you capture a regular income:




Income	Chapter	Page
Bear Call Spread	2 and 3	32, 99
Bear Put Ladder	3	114
Bull Call Ladder	3	99
Bull Put Spread	2 and 3	28,99
Calendar Call	2	57
Calendar Put	2	69
Covered Call	2	23
Covered Put	2	84
Covered Short Straddle	2	46
Covered Short Strangle	2	51
Diagonal Call	2	63
Diagonal Put	2	76
Long Iron Butterfly	2 and 5	36, 217
Long Iron Condor	2 and 5	41, 217
Short (Naked) Call	1	9
Short (Naked) Put	1 and 2	16, 28
Ratio Call Spread	6	229
Ratio Put Spread	6	233
Short Guts	5	184
Short Put Synthetic Straddle	7	267
Short Straddle	5	176
Short Strangle	5	180

The following strategies are for capital gain:



Capital Gain	Chapter	Page
Bear Call Ladder	3	109
Bear Put Spread	3	94
Bull Call Spread	3	90
Bull Put Ladder	3	104
Call Ratio Backspread	6	219
Collar	7	240
Guts	4	143
Long Box	7	286
Long Call	1	5
Long Call Butterfly	5	188
Long Call Condor	5	198
Long Call Synthetic Straddle	7	254
Long Combo	7	278
Long Put	1	12
Long Put Butterfly	5	193
Long Put Condor	5	203
Long Put Synthetic Straddle	7	258
Long Synthetic Future	7	271
Modified Call Butterfly	5	208
Modified Put Butterfly	5	212
Put Ratio Backspread	6	224
Short Call Butterfly	4	148
Short Call Condor	4	157
Short Call Synthetic Straddle	7	263
Short Combo	7	282
Short Iron Butterfly	4	166
Short Iron Condor	4	170
Short Put Butterfly	4	152
Short Put Condor	4	161
Short Synthetic Future	7	275
Straddle	4	121
Strangle	4	127
Strap	4	137
Strip	4	132
Synthetic Call	7	246
Synthetic Put	7	250



Preface

How to Use This Book

Options give investors so much flexibility that when it came to writing a book named *The Bible of Options Strategies*, I found myself cursing just how flexible they can be! Sixty strategies is a lot of ground to cover, but in reviewing them all again (I've done it several times already!), I was reminded of the beauty of these amazing trading instruments.

Options give us the ability to do so many things—they enable us to configure our investment aims in any way we like. The benefits of options are often trotted out to new students or prospective customers as the first salvo of an up-sell campaign, but they're worth looking at again, this time from a *practical* point of view.

Options enable us to:

Control more assets for less money.

One option contract represents 100 shares of stock and is usually a fraction of the cost of what you'd pay for the equivalent number of shares.

For example, ABCD stock is priced at \$26.20 on June 2, 2004.

An option to *buy* ABCD shares (a call option) might be priced at \$2.60. Because one contract represents 100 shares, we can therefore buy one ABCD call contract for \$260.00 [100 * 2.60]. The alternative would be to buy 100 shares of the stock for a total sum of \$2,620. So, in this example, we can buy ABCD calls options for around 10% of the stock price in order to control \$2,620 of ABCD stock until the appropriate expiration date of the option.

■ Trade with leverage.

Because our cost basis is so low, the position is much more sensitive to the underlying stock's price movements, and hence our percentage returns can be so much greater.

■ Trade for income.

We can design strategies specifically for the purpose of generating income on a regular basis.

Profit from declining stocks.

We can use puts and calls to ensure that we can make money if the stock goes up, down, or sideways.

■ Profit from volatility or protection against various factors.

Different options strategies protect us or enable us to benefit from factors such as time decay, volatility, lack of volatility, and more.

Reduce or eliminate risk.

Options enable us to substantially reduce our risk of trading, and in certain rare cases, we can even eliminate risk altogether, albeit with the trade-off of very limited profit potential!

So, with all the different benefits of options, why on earth would traders *not* be curious to learn more about them? Well, for a start, the initial barrier to entry is quite high, in that options are reasonably complex instruments to understand for the first time. After you're over that hurdle, though, they become more and more fascinating! The other reason is that there is such a multitude of other investment securities for people to choose from, many will pick what seems like the simplest, rather than what may fit their investment aims the best.

Given that options can be a challenge, it's my job to make life as simple as possible for you. One of the ways in which I do this is to break things down into pictures so we can *see* what we're doing. As soon as we can see what we're doing, life becomes much clearer when you're creating options strategies. Everything to do with OptionEasy and all my material is designed to be visual-friendly. This goes back to when I started to learn all about options and the fact that the penny only started to drop when I converted the concepts into pictures. All of a sudden, everything fit into place, and I started to be able to extend logic faster and further than before.

This book is designed to be a reference book, one that you can pick up any time to learn about and understand a strategy. It isn't an academic workbook. It's a practical book, written for traders, designed to work interactively with your trading activities. As the title suggests, it's a book about options strategies, of which we take on 58! That's not to say you need to learn about each and every one of them, but at least you have the choice!

In order to make life easier for you, we categorize the strategies into different descriptions for the following criteria:

Proficiency Level

Each strategy is assigned a "value" in term of its suitability for different levels of trader. Each level is given an associated icon.



Strategies suitable for novices



Strategies suitable for intermediates



Strategies suitable for advanced traders



Strategies suitable for expert traders

The allocations are defined according to a subjective view of complexity, risk, and desirability of the strategy. Therefore, some highly risky and undesirable strategies have been put into the *Expert* basket in order to warn novices and intermediates away. Also *Novice* strategies are not exclusive to novice traders. It's simply a question of suitability, and novice strategies are highly relevant and suitable to all levels of trader.

In some cases, the strategy is not complex at all but is considered unacceptably risky for novice and intermediate traders (at least without a warning). I have tried to be objective here, but I'm mindful not just of my own experiences but also the many students who regularly show me their trading disasters! Conservative by nature, I'm a believer that *loss of opportunity is preferable to loss of capital* (Joe DiNapoli), and perhaps some of these rankings bear testimony to this philosophy.

Market Outlook

This is where we define whether a strategy is suitable to bullish, bearish, or direction neutral outlooks.



Strategies suitable for bullish market conditions



Strategies suitable for bearish market conditions



Strategies suitable for sideways market conditions

Volatility

Volatility is one of the most important factors affecting option pricing and therefore option trading. You really should familiarize yourself with the concept, which, forgive the plug, is dealt with in my first book, *Options Made Easy*.

Here, we define whether a strategy is suitable for trades anticipating high volatility or low volatility in the markets. Some strategies, such as Straddles, require high volatility after you've placed the trade, so a Straddle would fall into the High Volatility category.



Strategies suitable for high volatility markets



Strategies suitable for low volatility markets

Risk

With any trade you're looking to make, you must be aware of your potential risk, reward, and breakeven point(s).

Some strategies have unlimited risk; others have limited risk, even if that "limited" risk means 100% of the trade. Believe it or not, sometimes with options it's possible to lose more than 100%. In such cases, or when there is no definable stop to the potential risk of a trade, you're well advised to be aware of such a position in advance!

Here, we show you which strategies have capped or uncapped risk. Strategies with uncapped risk aren't necessarily all bad, but you should at least be aware of what you are getting into. Often you can mitigate such risk with a simple stop loss provision, in which case you're not going to be liable to uncapped risk. Often, such uncapped risk scenarios only occur if the stock falls to zero or rises to infinity, which mostly are rare circumstances, but you're better off being aware!

Strategies with capped risk

Strategies with uncapped risk

Reward

Following the risk scenarios described previously, the strategies also have potential reward scenarios, too.

Just because a strategy has unlimited reward potential doesn't mean that it's necessarily a great strategy, and just because it may have capped reward doesn't mean it's necessarily a bad strategy.

Strategies with capped reward

Strategies with uncapped reward

Strategy Type

Strategies can be used for income purposes (usually short-term) or to make capital gains. Many traders like the Covered Call because it's suitable for novices and because it's an income strategy that they can use every month.

Income strategies

Capital gain strategies

Strategy Legs

Each strategy contains different legs. Some have just one, and others have up to four. Each leg must be composed of any one of the basic four option strategies (long or short call or put) or a long or short stock position. Here's how we identify them:

Long stock
Short stock
Long call
Short call
Long put
Short put

All strategies contain real-life examples at the end of each guide.

Chapter by Chapter

In terms of structure, I've tried to make this book as easily navigable as possible, and much of that is solved by matrix-style tables of contents.

Each chapter contains strategies that are commensurate with a specific style of options trading. Inevitably there's some overlap between chapters for certain strategies, which we address in the appropriate places.

Chapter 1 addresses the basic strategies, including buying and selling stocks and then buying and selling calls and puts. After you understand those cornerstones and how the pictures relate to each strategy, then you can fast-forward to any part of the book and any strategy you like. All strategy guides are modular and follow the same format, so that you can become familiar with the style and structure of the content.

Chapter 2 is all about income strategies. An income strategy is when you're effectively a net seller of short-term options, which generates (monthly) income. You have to be careful, though, not to expose yourself to unlimited risk scenarios, which is why we use icons to identify excess risk.

In Chapter 3, we cover "vertical spreads." A vertical spread is where we buy and sell the same numbers of the same options (calls or puts) but with different strike prices. Obviously, there's some overlap here with other chapters, which is why the chapter is comparatively small.

Chapter 4 goes into volatility strategies and is bound to be as popular as the income strategies chapter! Here we address those strategies that benefit from increasing volatility after you've placed the trade.

In Chapter 5, we reverse this and explore those strategies that benefit from decreasing volatility *after you've placed the trade*. So here we're looking for stocks that we think will be rangebound for some time. Typically these are short-term strategies.

Chapter 6 identifies the ratio spreads and backspreads, where you're using increasing leverage to increase your returns. These are for advanced and experienced traders only!

In Chapter 7, we look at synthetic strategies that mainly mimic other strategic goals, using a combination of stock legs, call legs, and put legs. For example, we can replicate owning a stock purely by buying and selling calls and puts in such a way that we hardly pay any cash out. In other words, we've simulated the risk of owning the stock, but with no cash outlay. We can also synthetically re-create straddle positions and other strategies.

Lastly, in Chapter 8, we investigate some of the taxation issues that will confront you during your trading careers. This is not a definitive tax guide but rather more a flag raiser.

Strategy by Strategy

Each strategy is presented in a modular format. In this way, the book should be easy to navigate. The modules are numbered, and the numbering system applies throughout each chapter and each strategy:

- The first number refers to the chapter itself. So, all headings in Chapter 2 will start with "2."
- The second number refers to the strategy in question. So, 2.1 refers to the first strategy (Covered Call) in Chapter 2.
- The third number refers to the module. So, 2.1.1 refers to the "Description" module for the first strategy (Covered Call) in Chapter 2. Because the modules are identical throughout the book, each module number is the same throughout all the strategies. Therefore, module "1," which appears as the third decimal place, is always "Description." The modules are outlined as follows:

x.y.1 Description

Here, we describe the strategy in both words and pictures. We identify the steps for each leg and some general comments about what the overall position will mean to you.

x.y.2 Context

This section describes the *outlook* and *rationale* for the strategy. We also highlight the *net position* in your account as a result of the trade as well as identify the effect of *time decay* and the *appropriate time period* for the strategy. *Stock* and *option-leg selection* are important elements of any trade, so these are covered as well.

■ x.y.3 Risk Profile

This section provides, where possible, simple calculations for you to evaluate the *risk*, *reward*, and *breakeven* points for each strategy.

x.y.4 Greeks

This is where we graphically explain each of the "Greeks." The Greeks are simply sensitivities of options to various factors, such as price movement, time decay, volatility, and interest rates. The Greeks are as follows:

Delta:

The movement of the option position relative to the movement of the underlying (say, stock) position. The resulting figure gives us an indication of the *speed* at which the option position is moving relative to the underlying stock position. Therefore, a Delta of 1 means the option position is moving 1 point for every point the stock moves. A Delta of –1 means the option position is moving –1 point for every point the underlying stock moves.

Typically, at-the-money options move with a Delta of 0.5 for calls and -0.5 for puts, meaning that ATM options move half a point for every 1 point that the underlying asset moves. This does not mean the option leg is moving slower in percentage terms, just in terms of dollar for dollar.

Delta is another way of expressing the probability of an option expiring in-the-money. This makes sense because an ATM call option has a Delta of 0.5; i.e., 50%, meaning a 50% chance of expiring ITM. A deep ITM call will have a Delta of near 1, or 100%, meaning a near 100% chance of expiration ITM. A very out-of-the-money call option will have a Delta of close to zero, meaning a near zero chance of expiring ITM.

So, Delta can be interpreted both in terms of the *speed* of the position and the probability of an option expiring ITM. Some advanced traders like to trade with the sum of their portfolio Delta at zero, otherwise known as Delta-Neutral trading. This is by no means a risk-free method of trading, but it is a style that enables profits to be taken regardless of the direction of market movement. However, this is only really suited to professional-style traders who have the very best technology solutions and a lot of experience.

Gamma:

Gamma is mathematically the second derivative of the underlying asset's price, or the first derivative of Delta, and can be viewed in two ways: either as the acceleration of the option position relative to the underlying stock price, or as the *odds* of a change in probability of the position expiring ITM (in other words, the odds of a change in Delta). Gamma is effectively an early warning to the fact that Delta could be about to change. Both calls and puts have positive Gammas. Typically, deep OTM and deep ITM options have near zero Gamma because the odds of a change in Delta are very low. Logically, Gamma tends to peak around the strike price.

Theta:

Theta stands for the option position's sensitivity to time decay. Long options (i.e., options that you have bought) have negative Theta, meaning that every day you own that option, time decay is eroding the Time Value portion of the option's value. In other words, time decay is *hurting* the position of an option holder. When you short options, Theta is positive, indicating that time decay is *helping* the option writer's position.

Vega:

Vega stands for the option position's sensitivity to volatility. Options tend to increase in value when the underlying stock's volatility increases. So, volatility helps the owner of an option and hurts the writer of an option. Vega is positive for long option positions and negative for short option positions.

Rho:

Rho stands for the option position's sensitivity to *interest rates*. A positive Rho means that higher interest rates are helping the position, and a negative Rho means that higher interest rates are *hurting* the position. Rho is the least important of all the Greeks as far as stock options are concerned.

x.y.5 Advantages and Disadvantages

As indicated, this section highlights the strengths and weaknesses of the strategy in question and the context of suitability for the trader.

■ x.y.6 Exiting the Trade

This module indicates the steps required to exit the position or to mitigate a loss.

■ x.y.7 Example

Every strategy ends with an illustrated example. The examples are all taken from real stocks using real data. However, because they are intended to be objectively indicative of how the strategies work, I have renamed the stock "ABCD" for every example. This helps us keep our minds focused on the structure of the strategy and avoid any preconceived prejudices against the actual stocks that were selected.

Tables of Contents

With so many strategies to choose from, it's crucial that you don't get lost! The multitables of contents are designed so that you can find the appropriate strategy easily, without having to thumb your way through the entire book to get there first. Familiarize yourself with this area because it's going to save you a lot of time as you use it later on. In print, we're restricted to two dimensions, but on the web site, you can use the Strategy Matrix completely interactively.

Free Software for Analyzing Strategies

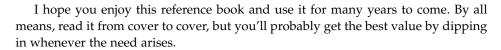
You can use the free Strategy Analyzers on www.optioneasy.com to analyze any strategy in this book. The dynamic Analyzers help you see the impact of changing any parameters (such as time decay and volatility) in a user-friendly and visual form. Creating these Analyzers enabled me to hone my expertise with numerous options strategies in a very quick time, and will do the same for you.

General Comments

Within the strategy modules, there are references to concepts and definitions that you'll be able to find in the Glossary. For example, "Trading Plan" is referred to throughout the guides and is defined in the Glossary.

As options traders, we should definitely acquaint ourselves with the concepts of fundamental and technical analysis. Fundamental analysis involves the interpretation of how economies, sectors, and individual corporations are performing in terms of assets, liabilities, revenues, and profits.

Technical analysis involves the interpretation of price charts for securities. We really should understand the basic chart patterns such as pennants, flags, head and shoulders, support, resistance, and Fibonacci retracements. Remember, an option is a *derivative*—it is *derived* from an underlying security. Therefore, it makes sense for us to understand how that underlying security is likely to move and why.



Good luck.

Guy Cohen

Acknowledgments

First, to my colleagues at FlagTrader, whose diligence and ability have enabled us to create institutional grade tools.

To Lulu and Dominic for being extraordinary family friends.

And finally, to the students who have attended my workshops. I have learned so much from you.

About the Author

Guy Cohen BSc ARIC MBA, is developer of OptionEasy, the world's most comprehensive and user-friendly online options trading and training application. A successful private investor and trader, Guy has developed a global reputation for teaching technical analysis, options strategies, and trading psychology.

Guy is author of the global bestseller *Options Made Easy,* the definitive plain-English guide to options trading for private investors. He holds an MBA in finance from City University (Cass) Business School, London, UK.

For more information, go to www.optioneasy.com.

For all inquiries, write to enquiries@optioneasy.com.

The Four Basic Options Strategies


Introduction

The easiest way to learn options is with pictures so that you can begin to piece together strategies step-by-step. However, first we need to understand the four basic strategies. From that point, logic kicks in, and our learning can progress exponentially.

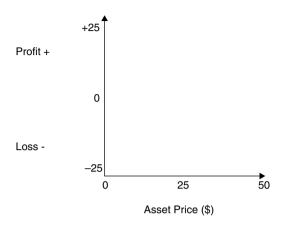
A risk profile chart shows us our profit/loss position for each trade. It differs from a standard price/time chart that we're used to seeing to monitor stock prices.

There are four easy steps to creating a risk profile chart:

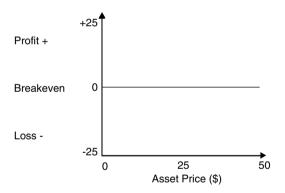
Step 1: Y axis for profit/loss position



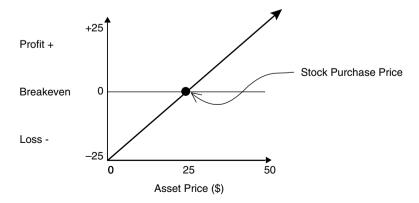
Step 2: X axis for underlying asset price range



Step 3: Breakeven line

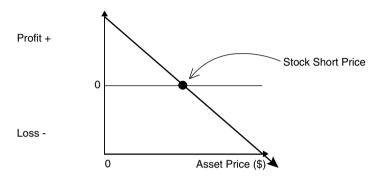


Step 4: Risk Profile line



This chart shows our risk profile for a long stock position. As the asset price rises above our purchase price (along the x-axis), we move into profit. Our risk is capped to what we paid, as is our breakeven point, and our potential reward is uncapped.

The reverse position is when we short a stock, in which case the opposite occurs. Here, as the stock price rises above our short price, our short position shows a loss, which can be unlimited as the stock continues to rise. Our risk is uncapped as the stock rises, and our potential reward is the price we shorted at, as is our breakeven point.



Now that we know how to interpret a risk profile chart, we can proceed with analyzing each strategy.

The four basic strategies that underpin your entire options trading knowledge are:

- Long Call
- Short Call
- Long Put
- Short Put

We should already know that owning an option exposes us to time decay, so typically we like to own options with expiration dates that are reasonably far away to give us a chance of our option increasing in value.

With options, we have the "Rule of the Opposites," where if one thing isn't true, then the opposite must be true. Therefore, if time decay *hurts* us when we buy options, it must *help* us when we sell options. Because time value decreases (or time decay increases) exponentially during the last month to expiration, we typically don't like to own options into that last month, but we *do* like to sell options with one month left to expiration.

With these four strategies, we would buy calls and puts with at least three months (or more) left to expiration, thereby looking for the options to increase in value during that time.

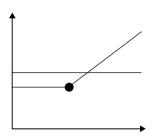
We would short calls and puts with a month or less to expiration, thereby looking for short-term income as the option hopefully expires worthless.

The Four Basic Options Risk Profiles

Imagine that the dotted lines are mirrors and see how each strategy is the opposite of the one on the other side of the mirror.

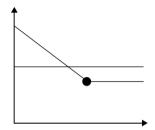
Buying a Call

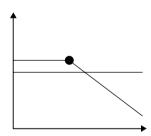
- Belief that stock will rise (bullish outlook)
- Risk limited to premium paid
- Unlimited maximum reward

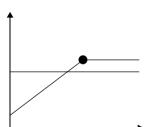


Buying a Put

- Belief that stock will fall (bearish outlook)
- Risk limited to premium paid
- Unlimited maximum reward up to the strike price less the premium paid







Writing a Call

- Belief that stock will fall (bearish outlook)
- Maximum reward limited to premium received
- Risk potentially unlimited (as stock price rises)
- Can be combined with another position to limit the risk

Writing a Put

- Belief that stock will rise (bullish outlook)
- Risk "unlimited" to a maximum equating to the strike price less the premium received
- Maximum reward limited to the premium received
- Can be combined with another position to limit the risk

1.1 Long Call

Proficiency	Direction	Volatility	Asset Legs	Max Risk	Max Reward	Strategy Type
	\oslash	N/A	\bigcirc		*	(m)
Novice	Bullish		Long Call	Capped	Uncapped	Capital Gain

1.1.1 Description

Buying a call is the most basic of all option strategies. For many people, it constitutes their first options trade after gaining experience buying and selling stocks.

Calls are easy to understand. A call is an option to buy, so it stands to reason that when you buy a call, you're hoping that the underlying share price will rise.

ITM	In the Money	stock > call strike price
ATM	At the Money	stock = call strike price
ОТМ	Out of the Money	stock < call strike price



Steps to Trading a Long Call

- 1. Buy the call option.
 - Remember that for option contracts in the U.S., one contract is for 100 shares. So when you see a price of \$1.00 for a call, you will have to pay \$100 for one contract.
 - For S&P Futures options, one contract is exercisable into one futures contract. If the option price is \$1.00, you will pay \$250 for one futures contract upon exercise.

Steps In

■ Try to ensure that the trend is upward and identify a clear area of support.

Steps Out

- Manage your position according to the rules defined in your Trading Plan.
- Sell your long options before the final month before expiration if you want to avoid the effects of time decay.
- If the stock falls below your stop loss, then exit by selling the calls.

1.1.2 Context

Outlook

■ With a Long Call, your outlook is **bullish.** You expect a rise in the underlying asset price.

Rationale

■ To make a better return than if you had simply bought the stock itself. Do ensure that you give yourself enough time to be right; this means you should go at least six months out, if not one- or two-year LEAPs. If you think these are expensive, then simply divide the price by the number of months left to expiration and then compare that to shorter-term option prices. You will see that LEAPs and longer-term options are far better value on a per month basis, and they give you more time to be right, thus improving your chances of success. Another method is to buy only shorter-term deep ITM options.

Net Position

- This is a **net debit** transaction because you pay for the call option.
- Your maximum risk is capped to the price you pay for the call.
- Your maximum reward is uncapped.

Effect of Time Decay

- Time decay works against your bought option, so give yourself plenty of time to be right.
- Don't be fooled by the false economy that shorter options are cheaper. Compare a one-month option to a 12-month option and divide the longer option price by 12. You will see that you are paying far less per month for the 12-month option.

Appropriate Time Period to Trade

At least three months, preferably longer, depending on the particular circumstances.

Selecting the Stock

- Choose from stocks with adequate liquidity, preferably over 500,000 Average Daily Volume (ADV).
- Try to ensure that the trend is upward and identify a clear area of support.

Selecting the Option

- Choose options with adequate liquidity; open interest should be at least 100, preferably 500.
- **Strike**—Look for either the ATM or ITM (lower) strike below the current stock.
- Expiration—Give yourself enough time to be right; remember that time decay accelerates exponentially in the last month before expiration, so give yourself a minimum of three months to be right, knowing you'll never hold into the last month. That gives you at least two months before you'll need to sell. Longer would be better, though.

1.1.3 Risk Profile

■ Maximum Risk [Call premium]

■ Maximum Reward [Uncapped]

■ **Breakeven** [Call strike + call premium]

1.1.4 Greeks

Key: Expiration Today – 6 months Time(t) – 1 month

Risk Profile

Risk Profile

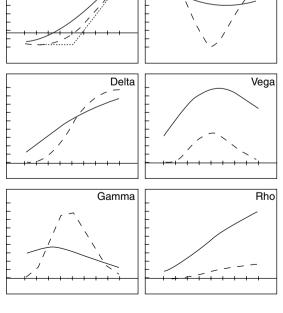
As the stock price rises, the long call moves into profit more and more quickly, particularly when the stock price is greater than the strike price.

Delta

Delta (speed) is positive and increases at its fastest rate around the strike price, until it reaches 1. Notice how Delta is zero when the option is deep OTM.

Gamma

Gamma (acceleration) is always positive with a long call, and it peaks when Delta is at its fastest (steepest) rate.



<u>Theta</u>

Theta

Theta is negative, illustrating that time decay hurts the long call position.

<u>Vega</u>

Vega is positive, illustrating that volatility is helpful to the position because higher volatility translates into higher option values.

<u>Rho</u>

Rho is positive, illustrating that higher interest rates would increase the value of the calls and therefore help the position.

1.1.5 Advantages and Disadvantages

Advantages

- Cheaper than buying the stock outright.
- Far greater leverage than simply owning the stock.
- Uncapped profit potential with capped risk.

Disadvantages

- Potential 100% loss if the strike price, expiration dates, and stock are badly chosen.
- High leverage can be dangerous if the stock price moves against you.

1.1.6 Exiting the Trade

Exiting the Position

Sell the calls you bought!

Mitigating a Loss

Use the underlying asset or stock to determine where your stop loss should be placed.

1.1.7 Example

ABCD is trading at \$28.88 on February 19, 2004.

Buy the January 2005 \$27.50 strike call for \$4.38.

You Pay	Call premium		
-	\$4.38		
Maximum Risk	Call premium		
	\$4.38		
	Maximum risk is 100% of our total cost here		
Maximum Reward	Unlimited as the stock price rises		
Breakeven	Strike price + call premium		
	\$27.50 + \$4.38 = \$31.88		

1.2 Short (Naked) Call

Proficiency	Direction	Volatility	Asset Legs	Max Risk	Max Reward	Strategy Type
(1)	\bigcirc	N/A	\odot			(à)
Advanced	Bearish		Short Call	Uncapped	Capped	Income

1.2.1 Description

Although simple to execute, shorting a call (without any form of cover) is a risky strategy, hence its categorization as an advanced strategy. A Short Call exposes us to uncapped risk if the stock rises meteorically, and brokers will only allow experienced options traders to trade the strategy in the first place.

A call is an option to buy, so it stands to reason that when you buy a call, you're hoping that the underlying share price will rise. If you're selling or shorting a call, it's therefore logical that you'd want the stock to do the opposite—fall.



Steps to Trading a Short Call

- 1. Sell the call option with a strike price higher than the current stock price.
 - Remember that for option contracts in the U.S., one contract is for 100 shares. So when you see a price of \$1.00 for a call, you will receive \$100 for one contract.

Steps In

Try to ensure that the trend is downward or rangebound and identify a clear area of resistance.

Steps Out

- Manage your position according to the rules defined in your Trading Plan.
- Hopefully the stock will decline or remain static, allowing your sold option to expire worthless so you can keep the entire premium.
- If the stock rises above your stop loss, then exit the position by buying back the calls.
- Time decay will be eroding the value of your call every day, so all other things being equal, the call you sold will be declining in value every day, allowing you to buy it back for less than you bought it for, unless the underlying stock has risen of course.

1.2.2 Context

Outlook

■ **Bearish**—You are expecting a **fall** in the stock price; you are certainly **not** expecting a rise in the stock.

Rationale

■ To pick up short-term premium income as the stock develops price weakness.

Net Position

- This is a **net credit** transaction because you are receiving a premium for the call
- Your maximum risk is uncapped.
- Your maximum reward is capped to the price you receive for the call.

Effect of Time Decay

- Time decay is helpful to your naked sold option, so take advantage of the maximum time erosion. Maximum time decay (or theta decay) occurs in the last month before the option's expiration, so it makes sense to sell one-month or less options only.
- Don't be fooled by the false economy that selling longer options would be more lucrative. Compare a one-month option to a 12-month option and multiply the shorter option price by 12. You will see that you are receiving far more per month for the one-month option. Also remember that you want the person on the long side of this trade to have as short a time as possible to be right.
- Give yourself as little time as possible to be wrong because your maximum risk is uncapped.

Appropriate Time Period to Trade

One month or less.

Selecting the Stock

- Choose from stocks with adequate liquidity, preferably over 500,000 Average Daily Volume (ADV).
- Try to ensure that the trend is downward and identify a clear area of resistance.

Selecting the Option

- Choose options with adequate liquidity; open interest should be at least 100, preferably 500.
- **Strike**—Look for OTM strikes above the current stock price.
- **Expiration**—Give yourself as little time to be wrong. Remember that your short position exposes you to uncapped risk, and that time decay accelerates exponentially (in your favor when you're short) in the last month before expiration, so only short the option with a maximum of one month to expiration, preferably less.

1.2.3 Risk Profile

- Maximum Risk [Uncapped]
- Maximum Reward [Call premium]
- **Breakeven** [Call strike + call premium]

124 Greeks

Risk Profile

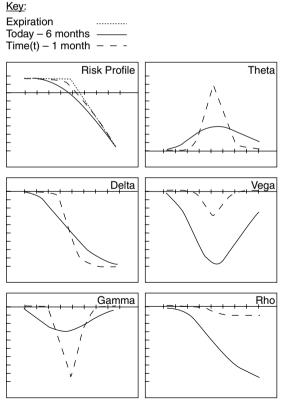
As the stock price rises, the short call loses money more and more quickly, particularly when the stock price is greater than the strike price.

Delta

Delta (speed) is negative and moves at its fastest (negative) rate around the strike price, until it reaches -1. Notice how Delta is zero when the option is deep.

Gamma

Gamma (acceleration) is always negative with a Short Call, and it peaks inversely when Delta is at its fastest (steepest) rate. Gamma is zero when the position is deep OTM or ITM (i.e., when Delta isn't moving).



Theta

Theta is positive, illustrating that time decay helps the short call position. As an option seller, this is of course completely logical.

Vega

Vega is negative, illustrating that volatility is unhelpful to the position because higher volatility translates into higher option values. As the seller of option premium, we'd rather the option value decreases.

<u>Rho</u>

Rho is negative, illustrating that higher interest rates would harm the Short Call position.

1.2.5 Advantages and Disadvantages

Advantages

- If done correctly, you can profit from falling or rangebound stocks in this way.
- This is another type of income strategy.

Disadvantages

- Uncapped risk potential if the stock rises.
- A risky strategy that is difficult to recommend on its own.

1.2.6 Exiting the Trade

Exiting the Position

Buy back the options you sold or wait for the sold option to expire worthless (if the underlying stock falls and stays below the strike price) so that you can keep the entire premium.

Mitigating a Loss

■ Use the underlying asset or stock to determine where your stop loss should be placed.

1.2.7 Example

ABCD is trading at \$28.20 on February 19, 2004.

Sell the March 2004 \$30.00 strike call for \$0.90.

You Receive	Call premium		
	\$0.90		
Maximum Risk	Uncapped		
Maximum Reward	Call premium		
	\$0.90		
Breakeven	Strike price + call premium		
	\$30.00 + \$0.90 = \$30.90		

1.3 Long Put

Proficiency	Direction	Volatility	Asset Legs	Max Risk	Max Reward	Strategy Type
	(\)	N/A	\bigcirc		(*)	(m)
Novice	Bearish		Long Put	Capped	Uncapped	Capital Gain

1.3.1 Description

Buying a put is the opposite of buying a call. A put is an option to sell. When you buy a put, your outlook is bearish.

ITM	In the Money	stock < put strike price
ATM	At the Money	stock = put strike price
ОТМ	Out of the Money	stock > put strike price



Steps to Trading a Long Put

- 1. Buy the put option.
 - Remember that for option contracts in the U.S., one contract is for 100 shares. So when you see a price of \$1.00 for a put, you will have to pay \$100 for one contract.
 - For S&P Futures options, one contract is exercisable into one futures contract. If the option price is \$1.00, you will pay \$250 for one futures contract upon exercise.

Steps In

Try to ensure that the trend is downward and identify a clear area of resistance.

Steps Out

- Manage your position according to the rules defined in your Trading Plan.
- Sell your long options before the final month before expiration if you want to avoid the effects of time decay.
- If the stock rises above your stop loss, then exit by selling the puts.

1.3.2 Context

Outlook

■ With a Long Put, your outlook is **bearish.** You expect a fall in the underlying asset price.

Rationale

■ To make a better return than if you had simply sold short the stock itself. Do ensure that you give yourself enough time to be right; this means you should go at least six months out, if not one or two year LEAPs. If you think these are

expensive, then simply divide the price by the number of months left to expiration and then compare that to shorter-term put prices. You will see that LEAPs and longer-term options are far better value per month, and they give you more time to be right, thus improving your chances of success. Another method is to buy only deep ITM options.

Net Position

- This is a **net debit** transaction because you pay for the put option.
- Your maximum risk is capped to the price you pay for the put.
- Your maximum reward is uncapped until the stock falls to zero, whereupon the maximum profit is the strike price less what you paid for the put.

Effect of Time Decay

- Time decay works against your bought option, so give yourself plenty of time to be right.
- Don't be fooled by the false economy that shorter options are cheaper. Compare a one-month option to a 12-month option and divide the longer option price by 12. You will see that you are paying far less per month for the 12-month option.

Appropriate Time Period to Trade

 At least three months, preferably longer depending on the particular circumstances.

Selecting the Stock

- Choose from stocks with adequate liquidity, preferably over 500,000 Average Daily Volume (ADV).
- Try to ensure that the trend is downward and identify a clear area of resistance.

Selecting the Option

- Choose options with adequate liquidity; open interest should be at least 100, preferably 500.
- Strike—Look for either the ATM or ITM (higher) strike above the current stock.
- Expiration—Give yourself enough time to be right; remember that time decay accelerates exponentially in the last month before expiration, so give yourself a minimum of three months to be right, knowing you'll never hold into the last month. That gives you at least two months before you'll need to sell. Longer would be better, though.

1.3.3 Risk Profile

■ Maximum Risk [Put premium]

■ **Maximum Reward** [Put strike – put premium]

■ **Breakeven** [Put strike – put premium]

1.3.4 Greeks

Key: Expiration Today – 6 months Time(t) – 1 month – – -

Risk Profile

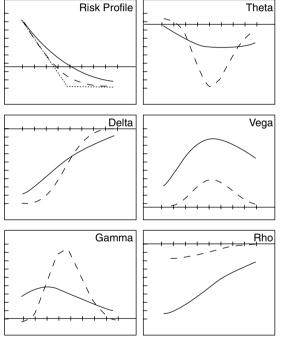
As the stock price falls, the long put moves into profit more and more quickly, particularly when the stock price is lower than the strike price.

Delta

Delta (speed) is negative and moves at its fastest rate around the strike price, until it reaches -1. Notice how Delta is zero when the option is deep OTM.

Gamma

Gamma (acceleration) is always positive with a long put, and it peaks when Delta is at its fastest (steepest) rate.



Theta

Theta is negative, illustrating that time decay hurts the long put position.

Vega

Vega is positive, illustrating that volatility is helpful to the position because higher volatility translates into higher option values.

Rho

Rho is negative, illustrating that higher interest rates would reduce the value of the puts and therefore hurt the position.

1.3.5 Advantages and Disadvantages

Advantages

- Profit from declining stock prices.
- Far greater leverage than simply shorting the stock.
- Uncapped profit potential with capped risk.

Disadvantages

- Potential 100% loss if the strike price, expiration dates, and stock are badly chosen.
- High leverage can be dangerous if the stock price moves against you.

1.3.6 Exiting the Trade

Exiting the Position

Sell the puts you bought!

Mitigating a Loss

Use the underlying asset or stock to determine where your stop loss should be placed.

1.3.7 Example

ABCD is trading at \$28.88 on February 19, 2004.

Buy the January 2005 \$30.00 strike put for \$4.38.

You Pay	Put premium \$4.38			
Maximum Risk	Put premium \$4.38 Maximum risk is 100% of our total cost here			
Maximum Reward	Strike price — put premium \$30.00 — \$4.38 = \$25.62			
Breakeven	Strike price — put premium \$30.00 — \$4.38 = \$25.62			

1.4 Short (Naked) Put

Proficiency	Direction	Volatility	Asset Legs	Max Risk	Max Reward	Strategy Type
(*)	\oslash	N/A				(a)
Intermediate	Bullish		Short Put	Capped*	Capped	Income

^{*}Risk uncapped until the stock falls to zero.

1.4.1 Description

Selling a put is a simple, short-term income strategy. A put is an option to sell. When you sell a put, you have sold someone the right to sell. As the stock falls, you may be obligated to buy the stock if you are exercised. Therefore, only sell puts Out of the

Money and on stocks you'd love to own at the strike price (which is lower than the current stock price).

The maximum risk of a naked put is the strike price less the premium you receive. Some people consider this to be an unlimited risk profile, and others consider it to be limited risk. A compromise is to consider it unlimited until the stock falls to zero—in other words, unlimited until the stock falls to zero.



Steps to Trading a Naked Put

- 1. Sell the put option with a strike price lower than the current stock price.
 - Remember that for option contracts in the U.S., one contract is for 100 shares. So when you see a price of \$1.00 for a put, you will receive \$100 for one contract.
 - For S&P Futures options, one contract is exercisable into one futures contract. If the option price is \$1.00, you will pay \$250 for one futures contract upon exercise.

Steps In

■ Try to ensure that the trend is upward (or sideways) and identify a clear area of support.

Steps Out

- Manage your position according to the rules defined in your Trading Plan.
- Hopefully the stock will rise or remain static, allowing your sold option to expire worthless so that you can keep the entire premium.
- If the stock falls below your stop loss, then exit the position by buying back the puts.
- Time decay will be eroding the value of your put every day, so all other things being equal, the put you sold will be declining in price every day, allowing you to buy it back for less than you bought it for, unless the underlying stock has fallen of course.

1.4.2 Context

Outlook

■ **Bullish**—You are expecting the stock to rise or stay sideways at a minimum.

Rationale

- To pick up short-term premium income as the share develops price strength.
- To lower the cost basis of buying a share (if the put is exercised).

Net Position

- This is a **net credit** transaction because you receive a premium for selling the put.
- Your maximum risk is the put strike price less the premium you receive for the put. This is considered a high-risk strategy.
- Your maximum reward is limited to the premium you receive for the option.

Effect of Time Decay

- Time decay works with your naked sold option. To take advantage of the maximum rate of time decay, sell the put in the last month before the option's expiration.
- Don't be fooled by the false economy that options with longer to expiration are more lucrative. Compare a one-month option to a 12-month option and multiply the shorter option price by 12. You will see that you are receiving far more per month for the one-month option.

Appropriate Time Period to Trade

One month or less.

Selecting the Stock

- Choose from stocks with adequate liquidity, preferably over 500,000 Average Daily Volume (ADV).
- Try to ensure that the trend is upward and identify a clear area of support.

Selecting the Option

- Choose options with adequate liquidity; open interest should be at least 100, preferably 500.
- Strike—Look for OTM (lower strike) options, below the current stock price.
- Expiration—Give yourself as little time to be wrong; remember that your short position exposes you to uncapped risk (until the stock falls to zero) and that time decay accelerates exponentially (in your favor when you're short) in the last month before expiration, so only short the option with a maximum of one month to expiration, preferably less.

1.4.3 Risk Profile

■ **Maximum Risk** [Put strike – put premium]

■ Maximum Reward [Put premium]

■ **Breakeven** [Put strike – put premium]

1.4.4 Greeks

Risk Profile

As the stock price falls, the naked put moves into loss more and more quickly, particularly when the stock price is lower than the strike price.

Delta

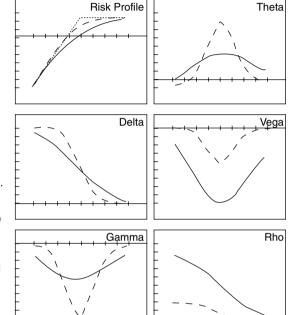
Delta (speed) is positive and falls to zero after the position reaches its maximum profit potential after the stock has risen above the strike price.

Gamma

Gamma (acceleration) is always negative with a naked put (because you are net seller of options), and it peaks inversely when Delta is at its fastest (steepest) rate, which is when the position is ATM.

Kev: Expiration Today - 6 months -Time(t) - 1 month - - -

Risk Profile



Theta Theta is positive, illustrating that time decay helps the naked put position.

Vega Vega is negative, illustrating that volatility is harmful to the position because higher volatility translates into higher

option values.

Rho Rho is positive, illustrating that higher interest rates would help the naked put position.

1.4.5 Advantages and Disadvantages

Advantages

- If done correctly, you can use Naked Puts to gain a regular income from rising or rangebound stocks.
- The Naked Put is an alternative way of buying a stock at a cheaper price than in the current market. This is because if you're exercised, you're obligated to buy stock at the low strike price, having already received a premium for selling the puts in the first place.

Disadvantages

- Naked Puts expose you to uncapped risk (as the stock falls to zero) if the stock falls.
- Not a strategy for the inexperienced. You must only use this strategy on stocks you'd love to own at the put strike price you're selling at. The problem is that if

you were to be exercised, you'd be buying a stock that is falling. The way to avoid this is to position the put strike around an area of strong support within the context of a rising trend. A Fibonacci retracement point would be the type of area you'd use to position your naked put strike . . . well below the current stock price.

1.4.6 Exiting the Trade

Exiting the Position

Buy back the options you sold or wait for the sold put to expire worthless so that you can keep the entire premium.

Mitigating a Loss


Use the underlying asset or stock to determine where your stop loss should be placed.

1.4.7 Example

ABCD is trading at \$27.35 on May 12, 2004.

Sell the June 2004 \$25.00 strike put for \$1.05.

You Receive	Put premium \$1.05
Maximum Risk	Strike price – put premium \$25.00 – \$1.05 = \$23.95
Maximum Reward	Put premium \$1.05
Breakeven	Strike price – put premium \$25.00 – \$1.05 = \$23.95
Return on Risk	4.38%
Cushion (from Breakeven)	\$3.40 or 12.43%



Index

advanced traders (Contd.)	of Calendar Call strategy, 60
Covered Put strategy, 84	of Calendar Put strategy, 72
exiting, 88	of Call Ratio Backspread strategy, 222
trading, 84–88	of Collar strategy, 244
Covered Short Straddle strategy, 46–51	of Covered Call strategy, 26
Covered Short Strangle strategy, 51	of Covered Put strategy, 87
exiting, 56	of Covered Short Straddle strategy, 50
trading, 52–56	of Covered Short Strangle strategy, 55
Diagonal Put strategy, 76	of Diagonal Call strategy, 67
exiting, 79–80	of Diagonal Put strategy, 79
trading, 77–84	of Guts strategy, 146
Long Call Condor strategy, 198	of Long Box strategy, 290
exiting, 202	of Long Call Butterfly strategy, 192
trading, 198–202	of Long Call Condor strategy, 201
Long Put Condor strategy, 203	of Long Call Synthetic Straddle
exiting, 207	strategy, 257
trading, 203–207	of Long Combo strategy, 281
Put Ratio Backspread strategy, 224	of Long Iron Butterfly strategy, 40
exiting, 227	of Long Iron Condor strategy, 44
trading, 225–229	of Long Put Butterfly strategy, 196
Short Call Condor strategy, 157	of Long Put Condor strategy, 206
exiting, 160	of Long Put Synthetic Straddle
trading, 157–161	strategy, 261
Short Iron Butterfly strategy, 166	of Long Synthetic Future strategy, 274
exiting, 169	of Modified Call Butterfly strategy, 211
trading, 166–169	of Modified Put Butterfly strategy, 215
Short Iron Condor strategy, 170	of Put Ratio Backspread strategy, 227
exiting, 174	of Ratio Call Spread strategy, 232
trading, 171–174	of Ratio Put Spread strategy, 236
Short Put Condor strategy, 161	of Short Call Butterfly strategy, 151
exiting, 165	of Short Call Condor strategy, 160
trading, 162–165	of Short Call Synthetic Straddle
Short Straddle strategy, 177	strategy, 265
exiting, 180	of Short Call Synthetic strategy, 270
trading, 178–180	of Short Combo strategy, 285
Short Strangle strategy, 180	of Short Guts strategy, 187
exiting, 184	of Short Iron Butterfly strategy, 169
trading, 181–184	of Short Iron Condor strategy, 173
advantages	of Short Put Butterfly strategy, 155
of Bear Call Ladder strategy, 112	of Short Put Condor strategy, 164
of Bear Call spread strategy, 35	of Short Straddle strategy, 179
of Bear Put Ladder strategy, 117	of Short Strangle strategy, 183
of Bear Put spreads, 98	of Short Synthetic Future strategy, 277
of Bull Call Ladder strategy, 102	of Straddle strategy, 125
of Bull Call spreads, 93	of Strangle strategy, 130
of Bull Put Ladder strategy, 107	of Strap strategy, 141
of Bull Put spread strategy, 31	of Strip strategy, 136

aggressively bearish market outlook, 225 aggressively bullish market outlook, 220 analysis, 3. See also strategy ATM (At the Money), 5 Bear Put Ladder strategy, 116 Bear Put spreads, 97 Bull Call Ladder strategy, 101 Bull Call spreads, 92 Calendar Call strategy, 59 Calendar Put strategy, 71 Covered Call strategy, 25 Covered Put strategy, 87 Diagonal Call strategy, 87 Diagonal Call strategy, 87 Long Put Butterfly strategy, 190 Long Iron Butterfly strategy, 190 Long Iron Butterfly strategy, 195 Modified Call Butterfly strategy, 195 Modified Call Butterfly strategy, 150 Short Iron Butterfly strategy, 150 Short Iron Butterfly strategy, 154 Short Straddle strategy, 154 Straddle strategy, 178 Straddle strategy, 124 Strap strategy, 140 Strip strategy, 136 Average Daily Volume. See ADV B B backspreads, 219 Call Ratio Backspread strategy, 220 exiting, 222 trading, 229-230, 233 Ratio Put Spread strategy, 224 exiting, 232 trading, 232-230, 233 Ratio Put Spread strategy, 233 exiting, 237 trading, 234-235, 237-238 Bear Cull Ladder strategy, 91, 109 exiting, 13 trading, 109-113 Long Iron Butterfly trading, 33-36 Bear Put Ladder strategy, 114 exiting, 118 trading, 133-36 Bear Put Ladder strategy, 114 exiting, 33 Bear Put Ladder strategy, 114 exiting, 33 Bear Put Ladder strategy, 114 exiting, 33 Bear Put spreads exiting, 98 trading, 95-99 bearish market condition strategies Bear Call spreads, 33 Covered Put strategy, 71 long put, 13 short call spreads, 33 Covered Put strategy, 105 bear Put Ladder strategy, 114 exiting, 33 bear Put Ladder strategy, 114 exiting, 33 bear Put Ladder strategy, 114 exiting, 33 bear Put Ladder strategy, 114 exiting, 98 trading, 95-99 bearish market condition strategies bear Cull strategy, 17 long put, 13 short call strategy, 77 long put, 13 short call strategy, 17 long put, 13 short call strategy, 120 bear shraket outlook Bear Put Ladder strategy, 17 long put, 13 short call strategy, 17	of Synthetic Call strategy, 249 of Synthetic Put strategy, 253	Bear Call Ladder strategy,109 Bear Call spread strategy, 32. See also
angressively bullish market outlook, 220 analysis, 3. See also strategy ATM (At the Money), 5 Bear Put Ladder strategy, 116 Bear Put spreads, 97 Bull Call Ladder strategy, 101 Bull Call spreads, 92 Calendar Put strategy, 59 Calendar Put strategy, 87 Diagonal Call strategy, 65 Long Call Butterfly strategy, 195 Modified Call Butterfly strategy, 195 Modified Put Butterfly strategy, 210 Modified Put Butterfly strategy, 195 Short Call Butterfly strategy, 167 Short Put Butterfly strategy, 154 Straddle strategy, 124 Strap strategy, 140 Strip strategy, 136 Average Daily Volume. See ADV B backspreads, 219 Call Ratio Backspread strategy, 220 exiting, 223 trading, 220-224 Put Ratio Backspread strategy, 224 exiting, 227 trading, 232-230, 233 Ratio Put Spread strategy, 233 exiting, 237 trading, 134 trading, 133 trading, 114—118 Bear Put Ladder strategy, 114 exiting, 118 bear Put Spreads exiting, 98 trading, 95–99 bearish market condition strategies Bear Call spreads, 3 Covered Put strategy, 86 Diagonal Put strategy, 86 Diagonal Put strategy, 71 long put, 13 short call, 10 bearish market condition strategies Bear Put spreads, 96 Bull Put Ladder strategy, 105 Put Ratio Backspread strategy, 225 Ratio Call Spreads strategy, 225 Ratio Call Spreads strategy, 225 bed and breakfast sales (taxation), 295 breakeven lines (creation of risk profile charts), 2 Bull Call Ladder strategy, 104 exiting, 104 exiting, 104 exiting, 98 trading, 95–99 bearish market condition strategies Ball Call spreads, 96 Bull Put Ladder strategy, 71 bear breakfast sales (taxation), 295 breakeven lines (creation of risk profile charts), 2 Bull Call spreads, 96 Bull Call spreads, 91 Bull Put Ladder strategy, 225 Bull Call Ladder strategy,		
analysis, 3. See also strategy ATM (At the Money), 5 Bear Put Ladder strategy, 116 Bear Put spreads, 97 Bull Call Ladder strategy, 101 Bull Call spreads, 92 Calendar Call strategy, 59 Calendar Put strategy, 71 Covered Call strategy, 25 Covered Put strategy, 87 Diagonal Call strategy, 87 Diagonal Call strategy, 87 Diagonal Call strategy, 87 Diagonal Call strategy, 99 Long Iron Butterfly strategy, 190 Long Iron Butterfly strategy, 195 Modified Put Butterfly strategy, 210 Modified Put Butterfly strategy, 214 Short Call Butterfly strategy, 150 Short Iron Butterfly strategy, 154 Short Straddle strategy, 178 Straddle strategy, 124 Strap strategy, 140 Strip strategy, 136 Average Daily Volume. See ADV B B backspreads, 219 Call Ratio Backspread strategy, 220 exiting, 223 trading, 220-224 Put Ratio Backspread strategy, 224 exiting, 227 trading, 227-230, 233 Ratio Put Spread strategy, 233 exiting, 237 trading, 234-235, 237-238 Bear Cut Ladder strategy, 114 exiting, 118 trading, 114-118 Bear Put spreads exiting, 98 trading, 95-99 bearish market condition strategies bear Put spreads exiting, 98 trading, 95-99 bearish market condition strategies bear Put spreads exiting, 98 trading, 91-99 bearish market condition strategies bear Put spreads exiting, 98 trading, 95-99 bearish market condition strategies Dear Put spreads exiting, 98 trading, 95-99 bearish market condition strategies Dear Put spreads exiting, 98 trading, 95-99 bearish market condition strategies Dear Put spreads, 33 Covered Put strategy, 71 long put, 13 short call, 10 bearish market outlook Bear Put spreads, 33 Covered Put strategy, 72 long put, 13 short call, 10 bearish market outlook Bear Put spreads, 33 Covered Put strategy, 275 Fation, 95-99 bearish market condition strategies Dear Put spreads, 33 Covered Put strategy, 275 Fation, 95-99 bearish market condition strategies Diagonal Put strategy, 280 Diagonal Put strategy, 275 Fation, 95-99 bearish market condition strategies Diagonal Put strategy, 280 Diagonal Put strategy, 280 Diagonal Put strategy, 280		
ATM (At the Money), 5 Bear Put Ladder strategy, 116 Bear Put spreads, 97 Bull Call spreads, 97 Bull Call spreads, 92 Calendar Call strategy, 59 Calendar Call strategy, 59 Calendar Put strategy, 71 Covered Call strategy, 59 Calendar Put strategy, 59 Calendar Put strategy, 97 Bull Call spreads, 92 Calendar Call strategy, 101 Bull Call spreads, 92 Calendar Call strategy, 59 Calendar Put strategy, 97 Bull Call Ladder strategy, 101 Bull Call spreads, 92 Calendar Call strategy, 59 Calendar Call strategy, 59 Covered Put strategy, 86 Diagonal Put strategy, 71 long put, 13 short call, 10 bearish market condition strategies Bear Call spread, 33 Covered Put strategy, 86 Diagonal Put strategy, 77 long put, 13 short call, 10 bearish market outlook Bear Put spreads exiting, 98 trading, 91–94 bearish market condition strategies Bear Call spread, 33 Covered Put strategy, 71 long put, 13 short call, 10 bearish market outlook Bear Put spreads exiting, 98 trading, 91–94 bearish market condition strategies Bear Call spread, 33 Covered Put strategy, 71 long put, 13 short call, 10 bearish market outlook Bear Put spreads exiting, 98 trading, 91–94 bearish market condition strategies Bear Call spread, 33 Covered Put strategy, 71 long put, 13 short call, 10 bearish market outlook Bear Put spreads exiting, 98 trading, 91–94 bearish market condition strategies Bear Call spreads, 33 Covered Put strategy, 72 long put, 13 short call, 10 bearish market condition strategies Bear Call spreads, 36 Bull Put Ladder strategy, 21 Short Straddle strategy, 225 Short Synthetic Future strategy, 225 Synthetic Fut strategy, 225 Synthetic Fut strategy, 225 Synthetic Fut strategy, 225 Synthetic Fut strategy, 226 exiting, 103 trading, 95–99 bearish market condition strategies Bear Call spreads, 33 Covered Put strategy, 37 long put, 13 short call, 10 bearish market condition strategies Bear Call spreads, 36 Bull Call spreads, 96 Bull Put Ladder strategy, 225 Synthetic Future strategy, 226 exiting, 103 trading, 91–94 Ball Put Ladder strategy, 230 Short Combo		
Bear Put Ladder strategy, 116 Bear Put spreads, 97 Bull Call spreads, 92 Calendar Call strategy, 59 Calendar Put strategy, 25 Covered Put strategy, 87 Diagonal Call strategy, 87 Diagonal Call strategy, 87 Diagonal Call strategy, 98 Long Call Butterfly strategy, 190 Long Iron Butterfly strategy, 195 Modified Put Butterfly strategy, 195 Modified Put Butterfly strategy, 195 Short Call Butterfly strategy, 124 Short Call Butterfly strategy, 167 Short Iron Butterfly strategy, 167 Short Put Butterfly strategy, 154 Short Straddle strategy, 124 Strap strategy, 136 Average Daily Volume. See ADV B B backspreads, 219 Call Ratio Backspread strategy, 220 exiting, 223 trading, 220–224 Put Ratio Backspread strategy, 224 exiting, 227 trading, 225–229 Ratio Call Spread strategy, 224 exiting, 232 trading, 220–230, 233 Ratio Put Spread strategy, 229 exiting, 237 trading, 234–235, 237–238 Bear Call Ladder strategy, 91, 109 exiting, 113 trading, 109–113 BBar Put spreads exiting, 18 trading, 114–118 Bear Put spreads exiting, 98 trading, 95–99 bearish market condition strategies bear Call spread, 33 Covered Put strategy, 36 Diagonal Put strategy, 77 long put, 13 short call, 10 bearish market outlook Bear Put spreads, 96 Bull Put Ladder strategy, 225 Ratio Call Spread strategy, 225 Short Synthetic Future strategy, 225 Short Synthetic Future strategy, 275 Synthetic Put strategy, 225 Short Synthetic Put strategy, 225 breakeven lines (creation of risk profile charts), 2 Bull Call spreads exiting, 98 trading, 19–99 Baul Call spreads, 33 Covered Put strategy, 86 Diagonal Put strategy, 77 long put, 13 short call, 10 bearish market condition bearish market oudlook Bear Put spreads, 96 Bull Put Ladder strategy, 225 Short Synthetic Put strategy, 226 exiting, 103 trading, 100–103 Baull Call spreads exiting, 98 trading, 19–94 Bull Put La		
Bear Put spreads, 97 Bull Call Ladder strategy, 101 Bull Call spreads, 92 Calendar Call strategy, 59 Calendar Put strategy, 71 Covered Call strategy, 25 Covered Put strategy, 87 Diagonal Call strategy, 87 Diagonal Call strategy, 98 Long Iron Butterfly strategy, 190 Long Iron Butterfly strategy, 195 Modified Put Butterfly strategy, 210 Modified Put Butterfly strategy, 150 Short Iron Butterfly strategy, 167 Short Put Butterfly strategy, 167 Short Put Butterfly strategy, 167 Short Straddle strategy, 124 Strap strategy, 140 Strip strategy, 136 Average Daily Volume. See ADV Backspreads, 219 Call Ratio Backspread strategy, 220 exiting, 223 trading, 220–224 Put Ratio Backspread strategy, 224 exiting, 227 trading, 225–229 Ratio Call Spread strategy, 229 exiting, 232 trading, 232 trading, 237 trading, 234–235, 237–238 Bear Call Ladder strategy, 99, 109 exiting, 113 trading, 109–113 trading, 91–4118 Bear Put spreads exiting, 98 trading, 95–99 bearish market condition strategies exiting, 98 trading, 95–99 bearish market ondition strategies exiting, 98 trading, 95–99 bearish market ondition strategies exiting, 98 trading, 95–99 bearish market ondition strategies Bar Call spread, 33 Covered Put strategy, 86 Diagonal Put strategy, 96 Bull Put Ladder strategy, 95 Short Combo strategy, 225 Ratio Call Spread strategy, 225 Short Synthetic Future strategy, 226 Eating, 100–103 Bull Call spreads exiting, 103 trading, 104 trading, 95–99 bear Call strategy, 46 Diagonal Put strategy, 160 Dearish market outlook Bear Put spreads, 33 Covered Put strategy, 160 Diagonal Put s		
Bull Call Ladder strategy, 101 Bull Call spreads, 92 Calendar Call strategy, 59 Calendar Put strategy, 71 Covered Call strategy, 25 Covered Put strategy, 87 Diagonal Call strategy, 65 Long Call Butterfly strategy, 190 Long Iron Butterfly strategy, 195 Modified Call Butterfly strategy, 195 Modified Put Butterfly strategy, 195 Short Call Butterfly strategy, 167 Short Iron Butterfly strategy, 167 Short Put Butterfly strategy, 167 Short Put Butterfly strategy, 167 Short Straddle strategy, 178 Straddle strategy, 124 Strap strategy, 140 Strip strategy, 140 Strip strategy, 136 Average Daily Volume. See ADV B B B backspreads, 92 exiting, 223 exiting, 227 trading, 225–229 Ratio Call Spread strategy, 229 exiting, 232 trading, 225–229 Ratio Call Spread strategy, 229 exiting, 232 trading, 225–229 Ratio Call Spread strategy, 233 exiting, 237 trading, 234–235, 237–238 Bear Call Ladder strategy, 99, 109 exiting, 113 trading, 109–113 Bear Put strategy, 38 covered Put strategy, 36 Diagonal Put strategy, 86 Diagonal Put strategy, 77 long put, 13 short call, 10 bearish market condition strategies exiting, 98 trading, 95–99 bearish market condition strategies balar Call spreads, 33 Covered Put strategy, 86 Diagonal Put strategy, 70 long put, 13 short call, 10 bearish market condition strategies Put Ratio Backspreads strategy, 225 Ratio Call Spreads strategy, 225 Short Combo strategy, 230 Short Combo strategy, 251 bed and breakfast sales (taxation), 295 breakeven lines (creation of risk profile charts), 2 Bull Call spreads exiting, 91 exiting, 100–103 Bull Call spreads exiting, 91 exiting, 109 exiting, 101 exiting, 100–103 Bull Put Ladder strategy, 28. See also Long Iron Butterfly exiting, 29 exiting, 29 exiting, 29 exiting, 29 exiting, 29 exiting, 29 exiting, 20 exitin	——————————————————————————————————————	
Bull Call spreads, 92 Calendar Call strategy, 59 Calendar Put strategy, 71 Covered Call strategy, 25 Covered Put strategy, 87 Diagonal Call strategy, 65 Long Call Butterfly strategy, 190 Long Iron Butterfly strategy, 195 Modified Call Butterfly strategy, 210 Modified Put Butterfly strategy, 210 Short Call Butterfly strategy, 150 Short Iron Butterfly strategy, 167 Short Put Butterfly strategy, 167 Short Put Butterfly strategy, 167 Short Put Butterfly strategy, 178 Straddle strategy, 124 Strap strategy, 140 Strip strategy, 136 Average Daily Volume. See ADV B B backspreads, 219 Call Ratio Backspread strategy, 220 exiting, 223 trading, 220–224 Put Ratio Backspread strategy, 224 exiting, 227 trading, 225–229 Ratio Call Spread strategy, 229 exiting, 232 trading, 229–230, 233 Ratio Put Spread strategy, 233 exiting, 237 trading, 234–235, 237–238 Bear Call Ladder strategy, 91 Diagonal Put strategy, 36 Diagonal Put strategy, 77 long put, 13 bear Call strategy, 77 long put, 13 Short call, 10 bearish market condition strategy, 205 Baull Put Ladder strategy, 205 Baull Put Ladder strategy, 205 Short Combo strategy, 230 Short Combo strategy, 230 Short Combo strategy, 230 Short Combo strategy, 235 Short Synthetic Put strategy, 255 Synthetic Put strategy, 255 Synthetic Put strategy, 255 Synthetic Put strategy, 275 Synthetic Put strategy, 275 Synthetic Put strategy, 275 Synthetic Put strategy, 275 Synthetic Put strategy, 285 Baull Call spreads exiting, 103 trading, 100–103 Bull Call spreads exiting, 91 exiting, 104 exiting, 91 exiting, 104 exiting, 32 trading, 229–230, 233 Ratio Put Strategy, 230 Short Combo strategy, 225 Short Combo strategy, 225 Short Sort Combo strategy, 225 Short Sort Combo strategy, 225 Short Sunthetic Put strategy, 24 trading, 100–103 Bull Call spreads exiting, 98 Baull Call spreads exiting, 98 Bull Put Ladder strategy, 91 Exiting, 108 trading, 95–99 Bull Put Ladder strategy, 28. See also Long Iron Butterfly exiting, 32 trading, 29–23 Bull Call spreads exiting, 93 trading, 92–92 See also Long Iron But		
Calendar Call strategy, 59 Calendar Put strategy, 71 Covered Call strategy, 25 Covered Call strategy, 87 Diagonal Call strategy, 87 Diagonal Call strategy, 87 Diagonal Call strategy, 95 Long Call Butterfly strategy, 190 Long Iron Butterfly strategy, 195 Modified Call Butterfly strategy, 210 Modified Put Butterfly strategy, 210 Modified Put Butterfly strategy, 210 Short Call Butterfly strategy, 167 Short Put Butterfly strategy, 167 Short Put Butterfly strategy, 154 Short Straddle strategy, 124 Strap strategy, 140 Strip strategy, 136 Average Daily Volume. See ADV B B backspreads, 219 Call Ratio Backspread strategy, 220 exiting, 223 trading, 220–224 Put Ratio Backspread strategy, 224 exiting, 223 trading, 225–229 Ratio Call Spread strategy, 229 exiting, 232 trading, 225–229 Ratio Call Spread strategy, 233 exiting, 237 trading, 234–235, 237–238 Bear Call Ladder strategy, 99, 109 exiting, 113 trading, 109–113 trading, 195–99 bearish market condition strategies Bear Call spread, 33 Covered Put strategy, 36 Diagonal Put strategy, 77 long put, 13 short call, 10 bearish market oundition strategies Bear Call spread, 33 Covered Put strategy, 77 long put, 13 short call, 10 bearish market oundition strategy, 20 Bear Put spreads, 96 Bull Put Ladder strategy, 225 Ratio Call Spread strategy, 230 Short Combo strategy, 230 Short Combo strategy, 225 Synthetic Put surategy, 275 Synthetic Put ure strategy, 275 Synthetic Put strategy, 275 Synthetic Put ure strategy, 275 Synthetic Put strategy, 275 Synthetic Put strategy, 275 Short Synthetic Future strategy, 275 Short Synthetic Future strategy, 275 Short Synthetic Future strategy, 283 Short Synthetic Future strategy, 275 Short Combo strategy, 280 Short Combo strategy, 280 Short Combo strategy, 280 Short Combo strategy, 275 Spitlander strategy, 290 Each and breakfast sales (taxation), 295 breakeven lines (creation of risk profile charts), 2 Bull Call spreads exiting, 103 trading, 100–103 Bull Call spreads exiting, 103 trading, 104–108 Bull Put Ladder strategy, 28. See also Long Ir		
Calendar Put strategy, 71 Covered Call strategy, 25 Covered Put strategy, 87 Diagonal Call strategy, 65 Long Call Butterfly strategy, 190 Long Iron Butterfly strategy, 195 Modified Call Butterfly strategy, 195 Modified Put Butterfly strategy, 214 Short Call Butterfly strategy, 150 Short Iron Butterfly strategy, 167 Short Put Butterfly strategy, 154 Short Straddle strategy, 178 Straddle strategy, 124 Strap strategy, 140 Strip strategy, 136 Average Daily Volume. See ADV B B backspreads, 219 Call Ratio Backspread strategy, 220 exiting, 223 trading, 220–224 Put Ratio Backspread strategy, 229 exiting, 237 trading, 225–229 Ratio Call Spread strategy, 233 exiting, 237 trading, 234–235, 237–238 Bear Call spread, 33 Covered Put strategy, 86 Diagonal Put strategy, 77 long put, 13 short call, 10 bearish market condition strategies Bear Call spread, 33 Covered Put strategy, 77 long put, 13 short call, 10 bearish market outlook Bear Put spreads, 96 Bull Put Ladder strategy, 105 Put Ratio Backspread strategy, 154 Short Combo strategy, 223 Short Synthetic Future strategy, 275 Synthetic Put strategy, 251 bed and breakfast sales (taxation), 295 breakeven lines (creation of risk profile charts), 2 Bull Call spreads exiting, 100–103 Bull Call spreads exiting, 94 trading, 91–94 Bull Put Ladder strategy, 104 exiting, 108 trading, 104–108 Bull Put Ladder strategy, 28. See also Long Iron Butterfly exiting, 32 trading, 237 trading, 237 trading, 237 trading, 237 trading, 237 covered Put strategy, 77 long put, 13 short call, 10 bearish market outlook Bear Put spreads, 96 Bull Put Ladder strategy, 105 Short Combo strategy, 220 exiting, 103 trading, 100–103 Bull Call spreads exiting, 94 trading, 91–94 Bull Put Ladder strategy, 104 exiting, 108 trading, 104–108 Bull Put Ladder strategy, 28. See also Long Iron Butterfly exiting, 13 trading, 109–113 Covered Call strategy, 58, 71 Covered Call strategy, 58, 71 Covered Call strategy, 24 Covered Short Straddle, 48		
Covered Call strategy, 25 Covered Put strategy, 87 Diagonal Call strategy, 86 Diagonal Call strategy, 190 Long Iron Butterfly strategy, 195 Modified Call Butterfly strategy, 214 Short Call Butterfly strategy, 214 Short Call Butterfly strategy, 150 Short Iron Butterfly strategy, 167 Short Put Butterfly strategy, 154 Short Straddle strategy, 178 Straddle strategy, 178 Straddle strategy, 186 Average Daily Volume. See ADV B B Backspreads, 219 Call Ratio Backspread strategy, 220 exiting, 223 trading, 220–224 Put Ratio Backspread strategy, 224 exiting, 227 trading, 225–229 Ratio Call Spread strategy, 229 exiting, 232 trading, 232 trading, 232 trading, 237 trading, 237 trading, 237 exiting, 113 trading, 109–113 Bear Call spread, 33 Covered Put strategy, 86 Diagonal Put strategy, 77 long put, 13 short call, 10 bearish market outlook Bear Put spreads, 96 Bull Put Ladder strategy, 105 Put Ratio Backspread strategy, 225 Ratio Call Spread strategy, 235 Short Synthetic Fut ure strategy, 275 Synthetic Put strategy, 275 breakeven lines (creation of risk profile charts), 2 Bull Call spreads exiting, 100–103 Bull Call spreads exiting, 94 trading, 104–108 Bull Put Ladder strategy, 104 exiting, 108 trading, 104–108 Bull Put Ladder strategy, 28. See also Long Iron Butterfly exiting, 32 trading, 29–32 bullish market coutlook Bear Put spreads, 96 Bull Put Ladder strategy, 225 Ratio Call Spread strategy, 275 Short Combo strategy, 275 Short Synthetic Fut ure strategy, 275 Short Synthetic Fut strategy, 275 Short Synthetic Fut strategy, 283 Short Synthetic Fut strategy, 283 exiting, 100–103 Bull Call spreads exiting, 91 trading, 29–230, 233 Ratio Put Spread strategy, 224 exiting, 32 trading, 29–32 bullish market outlook Bear Put spreads, 96 Bull Put Ladder strategy, 225 Ratio Call Spread strategy, 275 Short Synthetic Fut strategy, 283 exiting, 103 trading, 100–103 Bull Call spreads exiting, 91 trading, 29–32 bullish market outlook Bear Put spreads, 96 Bull Put Ladder strategy, 28 Exiting, 103 trading, 100–103 Bull Call spreads exiting		
Covered Put strategy, 87 Diagonal Call strategy, 65 Long Call Butterfly strategy, 190 Long Iron Butterfly strategy, 195 Modified Call Butterfly strategy, 210 Modified Put Butterfly strategy, 214 Short Call Butterfly strategy, 150 Short Iron Butterfly strategy, 150 Short Iron Butterfly strategy, 167 Short Put Butterfly strategy, 167 Short Straddle strategy, 178 Straddle strategy, 178 Straddle strategy, 178 Straddle strategy, 140 Strip strategy, 136 Average Daily Volume. See ADV B B B Backspreads, 219 Call Ratio Backspread strategy, 220 exiting, 223 trading, 220–224 Put Ratio Backspread strategy, 224 exiting, 227 trading, 225–229 Ratio Call Spread strategy, 224 exiting, 237 trading, 239–230, 233 Ratio Put Spread strategy, 233 exiting, 133 trading, 109–113 Covered Put strategy, 77 long put, 13 short call, 10 bearish market outlook Bear Put spreads, 96 Bull Put Ladder strategy, 225 Ratio Call Spread strategy, 225 Short Combo strategy, 230 Short Combo strategy, 230 Short Synthetic Future strategy, 275 Synthetic Put strategy, 226 exiting, 100–103 Bull Call spreads exiting, 91 exiting, 109 trading, 29–24 Bull Put Ladder strategy, 104 exiting, 91 exiting, 108 trading, 104–108 Bull Put Ladder strategy, 28. See also Long Iron Butterfly exiting, 32 trading, 29–32 bullish market condition strategies Bull Call spreads, 91 Bull Put spread, 96 Bull Put spread, 96 Bull Put Ladder strategy, 275 Synthetic Put strategy, 275 Synthetic Put strategy, 275 Synthetic Put strategy, 275 Synthetic Put strategy, 28 Short Synthetic Put strategy, 29 Bull Call spreads exiting, 103 trading, 100–103 Bull Put Ladder strategy, 28 Exiting, 91 exiting, 103 trading, 100–103 Bull Put Ladder strategy, 28 Exiting, 91 exiting, 103 trading, 29–23		
Diagonal Call strategy, 65 Long Call Butterfly strategy, 190 Long Iron Butterfly strategy, 37 Long Put Butterfly strategy, 195 Modified Call Butterfly strategy, 210 Modified Put Butterfly strategy, 214 Short Call Butterfly strategy, 150 Short Iron Butterfly strategy, 150 Short Iron Butterfly strategy, 167 Short Put Butterfly strategy, 154 Short Straddle strategy, 178 Straddle strategy, 178 Straddle strategy, 124 Strap strategy, 136 Average Daily Volume. See ADV B B B Backspreads, 219 Call Ratio Backspread strategy, 220 exiting, 223 trading, 220–224 Put Ratio Backspread strategy, 224 exiting, 227 trading, 225–229 Ratio Call Spread strategy, 224 exiting, 232 trading, 229–230, 233 Ratio Put Spread strategy, 233 exiting, 237 trading, 234–235, 237–238 Bear Call Ladder strategy, 99, 109 exiting, 113 trading, 109–113 Diagonal Put strategy, 77 long put, 13 short call, 10 bearish market outlook Bear Put spreads, 96 Bull Put Ladder strategy, 225 Ratio Call Spread strategy, 225 Ratio Call Spread strategy, 235 short call, 10 bearish market outlook Bear Put spreads, 96 Bull Put Ladder strategy, 225 Ratio Call Spread strategy, 225 Short Combo strategy, 235 Short Combo strategy, 230 Short Combo strategy, 230 Short Combo strategy, 230 Short Combo strategy, 230 Short Combo strategy, 225 Ratio Call Spread strategy, 251 bed and breakfast sales (taxation), 295 breakeven lines (creation of risk profile charts), 2 Bull Call Ladder strategy exiting, 100–103 Bull Call spreads exiting, 94 trading, 91–94 trading, 104–108 Bull Put Ladder strategy, 28. See also Long Iron Butterfly exiting, 32 trading, 29–32 bullish market condition strategies Bull Call spreads, 96 Bull Call spreads, 96 Bull Call spreads strategy, 225 Short Combo strategy, 225 Short Combo strategy, 225 Short Combo strategy, 225 Short Combo strategy, 226 Ratio Call Spread strategy, 25 breakeven lines (creation of risk profile charts), 2 Bull Put Ladder strategy, 104 exiting, 103 trading, 91–94 trading, 91–94 trading, 91–94 trading, 91–94 exiting, 103 trading, 91–94 tradin		-
Long Call Butterfly strategy, 190 Long Iron Butterfly strategy, 37 Long Put Butterfly strategy, 195 Modified Call Butterfly strategy, 210 Modified Put Butterfly strategy, 214 Short Call Butterfly strategy, 150 Short Iron Butterfly strategy, 167 Short Put Butterfly strategy, 167 Short Straddle strategy, 184 Short Straddle strategy, 184 Straddle strategy, 124 Strap strategy, 140 Strip strategy, 136 Average Daily Volume. See ADV B B Backspreads, 219 Call Ratio Backspread strategy, 220 exiting, 223 trading, 220-224 Put Ratio Backspread strategy, 224 exiting, 227 trading, 225-229 Ratio Call Spread strategy, 229 exiting, 232 trading, 229-230, 233 Ratio Put Spread strategy, 233 exiting, 237 trading, 234-235, 237-238 Bear Call Ladder strategy, 99, 109 exiting, 113 trading, 109-113 long put, 13 short call, 10 bearish market outlook Bear Put spreads, 96 Bull Put Ladder strategy, 105 Put Ratio Backspread strategy, 225 Ratio Call Spread strategy, 230 Short Combo strategy, 230 Short Synthetic Future strategy, 275 Synthetic Put strategy, 275 Synthetic Put strategy, 275 Synthetic Put strategy, 275 Short Combo strategy, 225 Ratio Call Spread strategy, 251 bed and breakfast sales (taxation), 295 breakeven lines (creation of risk profile charts), 2 Bull Call spreads exiting, 91-94 trading, 104-108 Bull Put Ladder strategy, 28. See also Long Iron Butterfly exiting, 32 trading, 29-32 bullish market condition strategies Bull Call spreads, 91 Bull Put spread, 29 Calendar Call strategy, 58, 71 Covered Call strategy, 24 Covered Short Straddle, 48		
Long Iron Butterfly strategy, 37 Long Put Butterfly strategy, 195 Modified Call Butterfly strategy, 210 Modified Put Butterfly strategy, 214 Short Call Butterfly strategy, 150 Short Iron Butterfly strategy, 167 Short Put Butterfly strategy, 167 Short Straddle strategy, 178 Straddle strategy, 124 Strap strategy, 140 Strip strategy, 136 Average Daily Volume. See ADV B B Call Ratio Backspread strategy, 220 exiting, 223 trading, 220–224 Put Ratio Backspread strategy, 224 exiting, 227 trading, 225–229 Ratio Call Spread strategy, 224 exiting, 223 trading, 225–229 Ratio Call Spread strategy, 224 exiting, 232 trading, 229–230, 233 Ratio Put Spread strategy, 230 Bear Put spreads, 96 Bull Put Ladder strategy, 225 Ratio Call Spread strategy, 230 Short Combo strategy, 230 Short Synthetic Future strategy, 275 Synthetic Future strategy, 275 Synthetic Put strategy, 275 Synthetic Put strategy, 275 Synthetic Future strategy, 283 Short Synthetic Future strategy, 275 Synthetic Future strategy, 275 Synthetic Future strategy, 275 Synthetic Future strategy, 283 Short Synthetic Future strategy, 283 Short Synthetic Future strategy, 28 Short Sondan Synthetic Future stra		
Long Put Butterfly strategy, 195 Modified Call Butterfly strategy, 210 Modified Put Butterfly strategy, 214 Short Call Butterfly strategy, 150 Short Iron Butterfly strategy, 167 Short Put Butterfly strategy, 167 Short Straddle strategy, 188 Short Straddle strategy, 178 Straddle strategy, 140 Strip strategy, 140 Strip strategy, 136 Average Daily Volume. See ADV B B B Backspreads, 219 Call Ratio Backspread strategy, 220 exiting, 223 trading, 220–224 Put Ratio Backspread strategy, 224 exiting, 227 trading, 225–229 Ratio Call Spread strategy, 229 exiting, 232 trading, 229–230, 233 Ratio Put Spread strategy, 233 exiting, 237 trading, 234–235, 237–238 Bear Call Ladder strategy, 99, 109 exiting, 113 trading, 109–113 bear Put spreads, 96 Bull Put Ladder strategy, 105 Put Ratio Backspread strategy, 220 Short Combo strategy, 223 Short Synthetic Future strategy, 275 Synthetic Put strategy, 251 bed and breakfast sales (taxation), 295 breakeven lines (creation of risk profile charts), 2 Bull Call Ladder strategy exiting, 103 trading, 100–103 Bull Call spreads exiting, 94 trading, 91–94 Bull Put Ladder strategy, 104 exiting, 108 trading, 109–113 bear Put spreads, 96 Bull Put Ladder strategy, 225 Short Combo strategy, 226 Short Combo strategy, 24 Short Synthetic Put strategy, 226 Short Synthetic Put s		
Modified Call Butterfly strategy, 210 Modified Put Butterfly strategy, 214 Short Call Butterfly strategy, 150 Short Iron Butterfly strategy, 167 Short Put Butterfly strategy, 154 Short Straddle strategy, 178 Straddle strategy, 178 Straddle strategy, 124 Strap strategy, 140 Strip strategy, 136 Average Daily Volume. See ADV B B Backspreads, 219 Call Ratio Backspread strategy, 220 exiting, 223 trading, 220-224 Put Ratio Backspread strategy, 224 exiting, 227 trading, 225-229 Ratio Call Spread strategy, 233 Exiting, 123 trading, 100-103 Bull Call Ladder strategy exiting, 94 trading, 109-108 Bull Put Ladder strategy, 104 exiting, 108 trading, 104-108 Bull Put Ladder strategy, 251 bed and breakfast sales (taxation), 295 breakeven lines (creation of risk profile charts), 2 Bull Call spreads exiting, 94 trading, 91-94 Bull Put Ladder strategy, 275 Synthetic Put strategy, 26 exiting, 103 trading, 100-103 Bull Call spreads exiting, 103 trading, 101		
Modified Put Butterfly strategy, 214 Short Call Butterfly strategy, 150 Short Iron Butterfly strategy, 167 Short Put Butterfly strategy, 167 Short Straddle strategy, 178 Straddle strategy, 178 Straddle strategy, 124 Strap strategy, 140 Strip strategy, 136 Average Daily Volume. See ADV B B B B B B B Call Ratio Backspread strategy, 220 exiting, 223 trading, 220–224 Put Ratio Backspread strategy, 224 exiting, 227 trading, 225–229 Ratio Call Spread strategy, 229 exiting, 232 trading, 229–230, 233 Ratio Put Spread strategy, 233 exiting, 237 trading, 234–235, 237–238 Bear Call Ladder strategy, 99, 109 exiting, 113 trading, 109–113 Bull Put Ladder strategy, 230 Short Synthetic Future strategy, 275 Synthetic Put strategy, 285 Short Synthetic Future strategy, 275 Synthetic Put strategy, 285 Short Synthetic Put strategy, 251 bed and breakfast sales (taxation), 295 breakeven lines (creation of risk profile charts), 2 Bull Call spreads exiting, 103 trading, 100–103 Bull Call spreads exiting, 94 trading, 109–104 exiting, 108 trading, 104–108 Bull Put Ladder strategy, 251 bed and breakfast sales (taxation), 295 breakeven lines (creation of risk profile charts), 2 Bull Call spreads exiting, 103 trading, 100–103 Bull Call spreads exiting, 104 exiting, 108 trading, 29–32 bullish market condition strategies Bull Call spread, 29 Calendar Call strategy, 58, 71 Covered Call strategy, 24 Covered Short Straddle, 48		
Short Call Butterfly strategy, 150 Short Iron Butterfly strategy, 167 Short Put Butterfly strategy, 154 Short Straddle strategy, 178 Straddle strategy, 124 Strap strategy, 140 Strip strategy, 136 Average Daily Volume. See ADV B B B B B B B B B B B B B		
Short Iron Butterfly strategy, 167 Short Put Butterfly strategy, 154 Short Straddle strategy, 178 Straddle strategy, 124 Strap strategy, 124 Strip strategy, 136 Average Daily Volume. See ADV B B B B B B B B B B B B B B B B B B	· · · · · · · · · · · · · · · · · · ·	
Short Put Butterfly strategy, 154 Short Straddle strategy, 178 Straddle strategy, 124 Strap strategy, 140 Strip strategy, 136 Average Daily Volume. See ADV B B Call Ratio Backspread strategy, 220 exiting, 223 trading, 220–224 Put Ratio Backspread strategy, 224 exiting, 227 trading, 225–229 Ratio Call Spread strategy, 229 exiting, 232 trading, 229–230, 233 Ratio Put Spread strategy, 233 exiting, 237 trading, 234–235, 237–238 Bear Call Ladder strategy, 99, 109 exiting, 113 Short Combo strategy, 283 Short Synthetic Future strategy, 275 Synthetic Put strategy, 251 bed and breakfast sales (taxation), 295 breakeven lines (creation of risk profile charts), 2 Bull Call Ladder strategy exiting, 100–103 Bull Call spreads exiting, 94 trading, 91–94 Bull Put Ladder strategy, 104 exiting, 108 trading, 108 trading, 104–108 Bull Put spread strategy, 28. See also Long Iron Butterfly exiting, 32 trading, 29–32 bullish market condition strategies Bull Call spreads, 91 Bull Put spread, 29 Calendar Call strategy, 58, 71 Covered Call strategy, 24 trading, 109–113 Covered Short Straddle, 48		
Short Straddle strategy, 178 Straddle strategy, 124 Strap strategy, 140 Strip strategy, 136 Average Daily Volume. See ADV B B B Call Ratio Backspread strategy, 224 exiting, 227 trading, 225–229 Ratio Call Spread strategy, 229 exiting, 232 trading, 225–229 Ratio Call Spread strategy, 229 exiting, 232 trading, 229–230, 233 Ratio Put Spread strategy, 233 exiting, 237 trading, 234–235, 237–238 Bear Call Ladder strategy, 109 exiting, 113 covered Call strategy, 24 Estrategy, 251 bed and breakfast sales (taxation), 295 breakeven lines (creation of risk profile charts), 2 Bull Call Ladder strategy exiting, 103 trading, 100–103 Bull Call spreads exiting, 94 exiting, 94 exiting, 194 Bull Put Ladder strategy, 104 exiting, 108 trading, 104–108 Bull Put spread strategy, 28. See also Long Iron Butterfly exiting, 32 trading, 29–230, 233 Bull Call spreads, 91 Bull Put spread, 29 Calendar Call strategy, 58, 71 Covered Call strategy, 24 Covered Short Straddle, 48		
Straddle strategy, 124 Strap strategy, 140 Strip strategy, 136 Average Daily Volume. See ADV B B B B B B B B B B B B B B B B B B	·	
Strap strategy, 140 Strip strategy, 136 Average Daily Volume. See ADV B Charts), 2 Bull Call Ladder strategy exiting, 103 trading, 100–103 Bull Call spreads exiting, 223 trading, 220–224 Put Ratio Backspread strategy, 224 exiting, 227 trading, 225–229 Ratio Call Spread strategy, 229 exiting, 232 trading, 229–230, 233 Ratio Put Spread strategy, 233 exiting, 237 trading, 234–235, 237–238 Bear Call Ladder strategy, 109 exiting, 113 exiting, 109–113 bed and breakfast sales (taxation), 295 breakeven lines (creation of risk profile charts), 2 Bull Call Ladder strategy exiting, 103 trading, 100–103 Bull Call spreads exiting, 94 trading, 91–94 Bull Put Ladder strategy, 104 exiting, 108 trading, 104–108 Bull Put spread strategy, 28. See also Long Iron Butterfly exiting, 32 trading, 29–32 bullish market condition strategies Bull Call spreads, 91 Bull Put spread, 29 Calendar Call strategy, 58, 71 Covered Call strategy, 24 trading, 109–113 Covered Short Straddle, 48		
Strip strategy, 136 Average Daily Volume. See ADV B Charts), 2 Bull Call Ladder strategy exiting, 103 trading, 100–103 Bull Call spreads exiting, 94 trading, 91–94 Put Ratio Backspread strategy, 224 exiting, 227 trading, 227 trading, 225–229 Ratio Call Spread strategy, 229 exiting, 232 trading, 225–229 Ratio Call Spread strategy, 229 exiting, 232 trading, 229–230, 233 Ratio Put Spread strategy, 233 exiting, 237 trading, 234–235, 237–238 Bear Call Ladder strategy, 99, 109 exiting, 113 covered Call strategy, 24 trading, 109–113 breakeven lines (creation of risk profile charts), 2 Bull Call Ladder strategy exiting, 103 trading, 109–103 Bull Call spreads exiting, 94 trading, 91–94 Bull Put Ladder strategy, 104 exiting, 108 trading, 108 trading, 91–94 Bull Put Ladder strategy, 104 exiting, 108 trading, 108 trading, 210–103 Bull Put Ladder strategy, 28. See also Long Iron Butterfly exiting, 32 trading, 29–32 bullish market condition strategies Bull Call spreads, 91 Bull Put spread, 29 Calendar Call strategy, 58, 71 Covered Call strategy, 58, 71 Covered Call strategy, 24 Covered Short Straddle, 48		
Average Daily Volume. See ADV B B Call Call Ladder strategy exiting, 103 trading, 100–103 Bull Call spreads exiting, 223 trading, 220–224 Put Ratio Backspread strategy, 224 exiting, 227 trading, 225–229 Ratio Call Spread strategy, 229 exiting, 232 trading, 232 trading, 229–230, 233 Ratio Put Spread strategy, 233 exiting, 237 trading, 234–235, 237–238 Bear Call Ladder strategy, 99, 109 exiting, 113 trading, 109–113 charts), 2 Bull Call Ladder strategy exiting, 103 trading, 103 trading, 104 exiting, 94 trading, 91–94 Bull Put Ladder strategy, 104 exiting, 108 trading, 104–108 Bull Put spread strategy, 28. See also Long Iron Butterfly exiting, 32 trading, 29–32 bullish market condition strategies Bull Call spreads, 91 Bull Put spread, 29 Calendar Call strategy, 58, 71 Covered Call strategy, 24 Covered Short Straddle, 48		
Bull Call Ladder strategy exiting, 103 trading, 100–103 Bull Call spreads Call Ratio Backspread strategy, 220 exiting, 223 trading, 220–224 Put Ratio Backspread strategy, 224 exiting, 227 trading, 225–229 Ratio Call Spread strategy, 229 exiting, 232 trading, 232 trading, 29–230, 233 Ratio Put Spread strategy, 233 exiting, 237 trading, 234–235, 237–238 Bear Call Ladder strategy, 99, 109 exiting, 113 trading, 109–113 Bull Call spreads exiting, 103 exiting, 104 exiting, 94 trading, 91–94 Bull Put Ladder strategy, 104 exiting, 108 exiting, 108 trading, 104–108 Bull Put spread strategy, 28. See also Long Iron Butterfly exiting, 32 trading, 29–32 bullish market condition strategies Bull Call spreads, 91 Bull Put spread, 29 Calendar Call strategy, 58, 71 Covered Call strategy, 24 Covered Short Straddle, 48		_
backspreads, 219 Call Ratio Backspread strategy, 220 exiting, 223 trading, 91–94 Put Ratio Backspread strategy, 224 exiting, 227 trading, 225–229 Ratio Call Spread strategy, 229 exiting, 232 trading, 232 trading, 232 trading, 232 trading, 232 trading, 229–230, 233 Ratio Put Spread strategy, 233 exiting, 237 trading, 234–235, 237–238 Bear Call Ladder strategy, 99, 109 exiting, 113 trading, 109–113 exiting, 103 trading, 100–103 Bull Call spreads exiting, 94 exiting, 91–94 Bull Put Ladder strategy, 104 exiting, 108 trading, 104–108 Bull Put spread strategy, 28. See also Long Iron Butterfly exiting, 32 trading, 29–32 bullish market condition strategies Bull Call spreads, 91 Bull Put spread, 29 Calendar Call strategy, 58, 71 Covered Call strategy, 24 trading, 109–113 Covered Short Straddle, 48	Average Daily Volume. See ADV	
backspreads, 219 Call Ratio Backspread strategy, 220 exiting, 223 trading, 220–224 Put Ratio Backspread strategy, 224 exiting, 227 trading, 225–229 Ratio Call Spread strategy, 229 exiting, 232 trading, 229–230, 233 Ratio Put Spread strategy, 233 exiting, 237 trading, 237 Exiting, 237 Exiting, 237 Calendar Call strategy, 58, 71 Covered Call strategy, 24 Covered Short Straddle, 48		
backspreads, 219 Call Ratio Backspread strategy, 220 exiting, 223 trading, 220–224 Put Ratio Backspread strategy, 224 exiting, 227 trading, 225–229 Ratio Call Spread strategy, 229 exiting, 232 trading, 229–230, 233 Ratio Put Spread strategy, 233 exiting, 237 trading, 234–235, 237–238 Bear Call Ladder strategy, 99, 109 exiting, 113 covered Call strategy, 24 Exiting, 100–103 Bull Call spreads exiting, 94 trading, 91–94 Bull Put Ladder strategy, 104 exiting, 108 trading, 104–108 Bull Put spread strategy, 28. See also Long Iron Butterfly exiting, 32 trading, 29–32 bullish market condition strategies Bull Call spreads, 91 Bull Put spread, 29 Calendar Call strategy, 58, 71 Covered Call strategy, 24 Covered Short Straddle, 48	R	
Call Ratio Backspread strategy, 220 exiting, 223 trading, 220–224 Put Ratio Backspread strategy, 224 exiting, 227 trading, 225–229 Ratio Call Spread strategy, 229 exiting, 232 trading, 229–230, 233 Ratio Put Spread strategy, 233 exiting, 237 trading, 234–235, 237–238 Bear Call Ladder strategy, 99, 109 exiting, 113 covered Call strategy, 24 trading, 109–113 exiting, 94 trading, 91–94 Bull Put Ladder strategy, 104 exiting, 108 exiting, 108 exiting, 104–108 Bull Put spread strategy, 28. See also Long Iron Butterfly exiting, 32 trading, 29–32 bullish market condition strategies Bull Call spreads, 91 Bull Put spread, 29 Calendar Call strategy, 58, 71 Covered Call strategy, 24 Covered Short Straddle, 48	_	-
exiting, 223 trading, 220–224 Put Ratio Backspread strategy, 224 exiting, 227 trading, 225–229 Ratio Call Spread strategy, 229 exiting, 232 trading, 229–230, 233 Ratio Put Spread strategy, 233 exiting, 237 trading, 234–235, 237–238 Bear Call Ladder strategy, 99, 109 exiting, 113 exiting, 109–113 trading, 91–94 Bull Put Ladder strategy, 104 exiting, 108 exiting, 104–108 Bull Put spread strategy, 28. See also Long Iron Butterfly exiting, 32 trading, 29–32 bullish market condition strategies Bull Call spreads, 91 Bull Put spread, 29 Calendar Call strategy, 58, 71 Covered Call strategy, 24 trading, 109–113 Covered Short Straddle, 48		
trading, 220–224 Put Ratio Backspread strategy, 224 exiting, 227 trading, 225–229 Ratio Call Spread strategy, 229 exiting, 232 trading, 229–230, 233 Ratio Put Spread strategy, 233 exiting, 237 trading, 234–235, 237–238 Bull Put Ladder strategy, 104 exiting, 108 trading, 104–108 Bull Put spread strategy, 28. See also Long Iron Butterfly exiting, 32 trading, 29–32 bullish market condition strategies Bull Call spreads, 91 Bull Put spread, 29 Calendar Call strategy, 58, 71 exiting, 113 Covered Call strategy, 24 trading, 109–113 Covered Short Straddle, 48		exiting, 94
Put Ratio Backspread strategy, 224 exiting, 227 trading, 225–229 Ratio Call Spread strategy, 229 exiting, 232 trading, 229–230, 233 Ratio Put Spread strategy, 233 exiting, 237 trading, 234–235, 237–238 Rear Call Ladder strategy, 99, 109 exiting, 113 exiting, 109–113 exiting, 108 trading, 104–108 Bull Put spread strategy, 28. See also Long Iron Butterfly exiting, 32 trading, 29–32 bullish market condition strategies Bull Call spreads, 91 Bull Put spread, 29 Calendar Call strategy, 58, 71 Covered Call strategy, 24 Covered Short Straddle, 48	exiting, 223	
exiting, 227 trading, 225–229 Ratio Call Spread strategy, 229 exiting, 232 trading, 229–230, 233 Ratio Put Spread strategy, 233 exiting, 237 trading, 234–235, 237–238 Rear Call Ladder strategy, 99, 109 exiting, 113 exiting, 104–108 Bull Put spread strategy, 28. See also Long Iron Butterfly exiting, 32 trading, 29–32 bullish market condition strategies Bull Call spreads, 91 Bull Put spread, 29 Calendar Call strategy, 58, 71 Covered Call strategy, 24 trading, 109–113 Covered Short Straddle, 48	trading, 220–224	Bull Put Ladder strategy, 104
trading, 225–229 Ratio Call Spread strategy, 229 exiting, 232 trading, 229–230, 233 Ratio Put Spread strategy, 233 exiting, 237 trading, 234–235, 237–238 Bear Call Ladder strategy, 99, 109 exiting, 113 exiting, 109–113 Bull Put spread strategy, 28. See also Long Iron Butterfly exiting, 32 trading, 29–32 bullish market condition strategies Bull Call spreads, 91 Bull Put spread, 29 Calendar Call strategy, 58, 71 Covered Call strategy, 24 Covered Short Straddle, 48	Put Ratio Backspread strategy, 224	exiting, 108
Ratio Call Spread strategy, 229 exiting, 232 trading, 229–230, 233 Ratio Put Spread strategy, 233 exiting, 237 trading, 234–235, 237–238 Bear Call Ladder strategy, 99, 109 exiting, 113 exiting, 109–113 Long Iron Butterfly exiting, 32 trading, 32 trading, 29–32 bullish market condition strategies Bull Call spreads, 91 Bull Put spread, 29 Calendar Call strategy, 58, 71 Covered Call strategy, 24 trading, 109–113 Covered Short Straddle, 48		trading, 104–108
exiting, 232 trading, 229–230, 233 trading, 29–32 Ratio Put Spread strategy, 233 exiting, 237 trading, 234–235, 237–238 Bull Call spreads, 91 bullish market condition strategies Bull Call spreads, 91 Bull Put spread, 29 Bear Call Ladder strategy, 99, 109 exiting, 113 covered Call strategy, 58, 71 covered Call strategy, 24 trading, 109–113 Covered Short Straddle, 48	trading, 225–229	Bull Put spread strategy, 28. See also
exiting, 232 trading, 229–230, 233 trading, 29–32 Ratio Put Spread strategy, 233 exiting, 237 trading, 234–235, 237–238 Bull Call spreads, 91 bullish market condition strategies Bull Call spreads, 91 Bull Put spread, 29 Bear Call Ladder strategy, 99, 109 exiting, 113 covered Call strategy, 58, 71 covered Call strategy, 24 trading, 109–113 Covered Short Straddle, 48	Ratio Call Spread strategy, 229	Long Iron Butterfly
Ratio Put Spread strategy, 233 exiting, 237 trading, 234–235, 237–238 Bull Call spreads, 91 Bull Put spread, 29 Bear Call Ladder strategy, 99, 109 exiting, 113 covered Call strategy, 24 trading, 109–113 bullish market condition strategies Bull Put spread, 29 Calendar Call strategy, 58, 71 Covered Call strategy, 24 Covered Short Straddle, 48		
exiting, 237 trading, 234–235, 237–238 Bull Call spreads, 91 Bull Put spread, 29 Bear Call Ladder strategy, 99, 109 exiting, 113 covered Call strategy, 24 trading, 109–113 Bull Put spread, 29 Calendar Call strategy, 58, 71 Covered Short Straddle, 48	trading, 229–230, 233	trading, 29–32
exiting, 237 trading, 234–235, 237–238 Bull Call spreads, 91 Bull Put spread, 29 Bear Call Ladder strategy, 99, 109 exiting, 113 covered Call strategy, 24 trading, 109–113 Bull Call spreads, 91 Calendar Call strategy, 58, 71 Covered Call strategy, 24	Ratio Put Spread strategy, 233	- C
trading, 234–235, 237–238 Bull Put spread, 29 Bear Call Ladder strategy, 99, 109 exiting, 113 covered Call strategy, 24 trading, 109–113 Bull Put spread, 29 Calendar Call strategy, 58, 71 Covered Call strategy, 24 Covered Short Straddle, 48	exiting, 237	_
Bear Call Ladder strategy, 99, 109Calendar Call strategy, 58, 71exiting, 113Covered Call strategy, 24trading, 109–113Covered Short Straddle, 48		-
exiting, 113 Covered Call strategy, 24 trading, 109–113 Covered Short Straddle, 48		
trading, 109–113 Covered Short Straddle, 48		
	e e e e e e e e e e e e e e e e e e e	
	<i>O</i>	Covered Short Strangle, 53

bullish market condition strategies (Contd.)	Bull Call spreads, 90
Diagonal Call strategy, 65	exiting, 94
long calls, 6	trading, 91–94
short puts, 17	buying, 4–5
bullish market outlook	Calendar Call strategy, 57
Bear Call Ladder strategy, 110	exiting, 61
Call Ratio Backspread strategy, 220	trading, 57–62
Collar strategy, 242	Call Ratio Backspread strategy, 220
Long Combo strategy, 279	exiting, 223
Long Synthetic Future strategy, 272	trading, 220–224
Modified Call Butterfly strategy, 209	Collar strategy, 240
Modified Put Butterfly strategy, 213	exiting, 245
Ratio Put Spread strategy, 234	trading, 241–245
Synthetic Call strategy, 247	Covered Call strategy, 23
buying. See also trading	exiting, 27
calls, 4–5	taxation, 299–301
long calls, 5–8	trading, 23–28
Long Iron Butterfly strategy, 40	Covered Short Straddle
long puts, 13	strategy, 46–51
puts, 4	Covered Short Strangle strategy, 51
short calls, 9–12	exiting, 56
short puts, 16–20	trading, 52–56
short puts, 10–20	Diagonal Call strategy, 63
	0,
С	exiting, 67
Calandar Call stratagy 57	trading, 64–69
Calendar Call strategy, 57	long calls, 5
exiting, 61	selling, 8
trading, 57–62	trading, 5–8
Calendar Put strategy, 70	Long Box strategy, 287
exiting, 73	exiting, 290
trading, 70–75	trading, 287, 290–291
Call Ratio Backspread strategy, 220	Long Call Butterfly strategy, 189
exiting, 223	exiting, 192
trading, 220–224	trading, 189–193
calls	Long Call Condor strategy, 198
Bear Call Ladder strategy, 99, 109	exiting, 202
exiting, 113	trading, 198–202
trading, 109–113	Long Call Synthetic Straddle
Bear Call spread strategy	strategy, 254
exiting, 36	exiting, 258
trading, 33–36	trading, 255–258
Bear Call strategy, 32	Long Combo strategy, 279
Bear Put spreads, 95	exiting, 282
Bull Call Ladder strategy	trading, 279–282
exiting, 103	Long Iron Butterfly strategy, 37
trading, 100, 102–103	exiting, 40
	trading, 37–39, 41

Long Iron Condor strategy, 41–45	Covered Call strategy, 23
Long Synthetic Future strategy, 271	Covered Short Straddle strategy, 46
exiting, 274	Covered Short Strangle strategy, 51
trading, 272–274	Diagonal Call strategy, 63
Modified Call Butterfly strategy, 208	exiting, 27
exiting, 211	taxation, 299–301
trading, 208–212	trading, 23–28
Ratio Call Spread strategy, 229	Covered Put strategy, 84
exiting, 232	exiting, 88
trading, 229–233	trading, 84–88
short calls	Covered Short Straddle strategy, 46–51
buying, 12	Covered Short Strangle strategy, 51
trading, 9–10	trading, 52–56
Short Call Butterfly strategy, 148	0,
exiting, 151	D
trading, 148–151	D
Short Call Condor strategy, 157	decay (of time)
exiting, 160	Bear Call Ladder strategy, 110
trading, 157–161	Bear Call spread strategy, 34
Short Call Synthetic Straddle	Bear Put Ladder strategy, 115
strategy, 263	Bear Put spread strategy, 96
exiting, 266	Bull Call Ladder strategy, 101
trading, 263–266	Bull Call spreads, 91
Short Combo strategy, 283	Bull Put Ladder strategy, 105
exiting, 286	Bull Put spread strategy, 30
trading, 283–286	Calendar Call strategy, 59
Short Synthetic Future strategy, 275	Calendar Put strategy, 71
exiting, 278	Call Ratio Backspread strategy, 221
trading, 275–278	Collar strategy, 242
strike price. See strike price	Covered Call strategy, 25
synthetic (taxation), 299	Covered Put strategy, 86
Synthetic Call strategy, 246	Covered Short Straddle strategy, 48
exiting, 249	Covered Short Strangle strategy, 54
trading, 246–250	Diagonal Call strategy, 65
writing, 4	Diagonal Put strategy, 77
capital gains taxation (stocks), 294	Guts strategy, 145
capped rewards. See also reward	Long Box strategy, 288
capped risk, 6. See also risk	Long Call Butterfly strategy, 190
charts (risk profiles), 1	Long Call Condor strategy, 199
Collar (synthetic) strategy, 240	Long Call strategy, 6
exiting, 245	Long Call Synthetic Straddle strategy, 256
trading, 241–245	Long Combo strategy, 280
conservatively bullish market outlook.	Long Iron Butterfly strategy, 38
See also bullish market outlook	Long Iron Condor strategy, 43
Collar strategy, 242	Long Put Butterfly strategy, 195
Synthetic Call strategy, 247	Long Put Condor strategy, 205
contracts, 5	Long Put strategy, 14

decay (of time) (Contd.)	Long Put Condor strategy, 204
Long Synthetic Future strategy, 272	Short Call Butterfly strategy, 149
Modified Call Butterfly strategy, 209	Short Call Condor strategy, 158
Modified Put Butterfly strategy, 214	Short Call Synthetic Straddle
Put Ratio Backspread strategy, 226	strategy, 264
Ratio Call Spread strategy, 230	Short Call Synthetic strategy, 268
Ratio Put Spread strategy, 235	Short Guts strategy, 185
Short Call Butterfly strategy, 149	Short Iron Butterfly strategy, 167
Short Call Condor strategy, 158	Short Iron Condor strategy, 171
Short Call strategy, 10	Short Put Butterfly strategy, 153
Short Call Synthetic Straddle	Short Put Condor strategy, 162
strategy, 264	Short Straddle strategy, 177
Short Call Synthetic strategy, 268	Short Strangle strategy, 181
Short Combo strategy, 284	Straddle strategy, 123
Short Guts strategy, 186	Strangle strategy, 128
Short Iron Butterfly strategy, 167	direction neutral to moderately bullish
Short Iron Condor strategy, 172	market outlook
Short Put Butterfly strategy, 154	Modified Call Butterfly strategy, 209
Short Put Condor strategy, 163	Modified Put Butterfly strategy, 213
Short Put strategy, 18	disadvantages
Short Straddle strategy, 178	of Bear Call Ladder strategy, 112
Short Strangle strategy, 182	of Bear Call spread strategy, 35
Short Synthetic Future strategy, 276	of Bear Put Ladder strategy, 117
Straddle strategy, 124	of Bear Put spreads, 98
Strangle strategy, 129	of Bull Call Ladder strategy, 103
Strap strategy, 140	of Bull Call spreads, 93
Strip strategy, 134	of Bull Put Ladder strategy, 107
Synthetic Call strategy, 247	of Bull Put spread strategy, 31
Synthetic Put strategy, 251	of Calendar Call strategy, 60
Diagonal Call strategy, 63	of Calendar Put strategy, 73
exiting, 67	of Call Ratio Backspread strategy, 223
trading, 64–69	of Collar strategy, 244
Diagonal Put strategy, 76	of Covered Call strategy, 27
exiting, 79–80	of Covered Put strategy, 88
trading, 77–84	of Covered Short Straddle strategy, 50
direction neutral market condition	of Covered Short Strangle strategy, 56
strategy	of Diagonal Call strategy, 67
Long Iron Butterfly, 38	of Diagonal Put strategy, 79
Long Iron Condor, 42	of Guts strategy, 146
direction neutral market outlook	of Long Box strategy, 290
Bear Put Ladder strategy, 115	of Long Call Butterfly strategy, 192
Bull Call Ladder strategy, 100	of Long Call Condor strategy, 201
Guts strategy, 144	of Long Call Synthetic Straddle
Long Box strategy, 288	strategy, 257
Long Call Butterfly strategy, 189	of Long Combo strategy, 281
Long Call Condor strategy, 199	of Long Iron Butterfly strategy, 40
Long Put Butterfly strategy, 194	of Long Iron Condor strategy, 45
_ ; ;;	C

of Long Put Butterfly strategy, 196	Covered Call strategy, 27
of Long Put Condor strategy, 206	Covered Put strategy, 86
of Long Put Synthetic Straddle	Covered Short Strangle strategy, 56
strategy, 262	Diagonal Call strategy, 67
of Long Synthetic Future strategy, 274	Diagonal Put strategy, 79-80
of Modified Call Butterfly strategy, 211	Guts strategy, 147
of Modified Put Butterfly strategy, 216	Long Box strategy, 290
of Put Ratio Backspread strategy, 227	Long Call Butterfly strategy, 192
of Ratio Call Spread strategy, 232	Long Call Condor strategy, 202
of Ratio Put Spread strategy, 236	Long Call Synthetic Straddle
of Short Call Butterfly strategy, 151	strategy, 258
of Short Call Condor strategy, 160	Long Combo strategy, 282
of Short Call Synthetic Straddle	Long Iron Butterfly strategy, 40
strategy, 266	Long Put Butterfly strategy, 197
of Short Call Synthetic strategy, 270	Long Put Condor strategy, 207
of Short Combo strategy, 285	Long Put Synthetic Straddle
of Short Guts strategy, 188	strategy, 262
of Short Iron Butterfly strategy, 169	Long Synthetic Future strategy, 274
of Short Iron Condor strategy, 173	Modified Call Butterfly strategy, 211
of Short Put Butterfly strategy, 155	Modified Put Butterfly strategy, 216
of Short Put Condor strategy, 164	Put Ratio Backspread strategy, 227
of Short Straddle strategy, 179	Ratio Call Spread strategy, 232
of Short Strangle strategy, 183	Ratio Put Spread strategy, 237
of Short Synthetic Future strategy, 277	Short Call Butterfly strategy, 151
of Straddle strategy, 125	Short Call Condor strategy, 160
of Strangle strategy, 131	Short Call Synthetic Straddle
of Strap strategy, 141	strategy, 266
of Strip strategy, 136	Short Call Synthetic strategy, 270
of Synthetic Call strategy, 249	Short Combo strategy, 286
of Synthetic Put strategy, 253	Short Guts strategy, 188
	Short Iron Butterfly strategy, 169
E	Short Iron Condor strategy, 174
_	Short Put Butterfly strategy, 156
exercising options (taxation), 297	Short Put Condor strategy, 165
exiting	Short Straddle strategy, 180
Bear Call Ladder strategy, 113	Short Strangle strategy, 184
Bear Call spread strategy, 36	Short Synthetic Future strategy, 278
Bear Put Ladder strategy, 118	Straddle strategy, 126
Bear Put spreads, 98	Strangle strategy, 131
Bull Call Ladder strategy, 103	Strap strategy, 142
Bull Call spreads, 94	Strip strategy, 136
Bull Put Ladder strategy, 108	Synthetic Call strategy, 249
Bull Put spreads, 32	Synthetic Put strategy, 253
Calendar Call strategy, 61	expert traders
Call Ratio Backspread strategy, 223	Covered Call strategy, 23 exiting, 27
Call Ratio Backspread strategy, 223 Collar strategy, 245	trading, 23–28
Conai Suategy, 240	manig, 25–20

expert traders (Contd.)	exiting, 278
Guts strategy, 143	trading, 275–278
exiting, 147	Strap strategy, 137–138
trading, 144–147	exiting, 142
Long Box strategy, 287	trading, 138–141
exiting, 290	Strip strategy, 132–133
trading, 287–291	exiting, 136
Long Call Synthetic Straddle	trading, 133–136
strategy, 254	expiration
exiting, 258	Bear Call Ladder strategy, 111
trading, 255–258	Bear Call spread strategy, 34
Long Combo strategy, 279	Bear Put Ladder strategy, 116
exiting, 282	Bear Put spreads, 97
trading, 279–282	Bull Cal Ladder strategy, 101
Long Put Synthetic Straddle	Bull Call spreads, 92
strategy, 258	Bull Put Ladder strategy, 106
exiting, 262	Bull Put spread strategy, 30
trading, 259–263	Calendar Call strategy, 59
Long Synthetic Future strategy, 271	Calendar Put strategy, 71
exiting, 274	Call Ratio Backspread strategy, 221
trading, 272–274	Collar strategy, 243
Modified Call Butterfly strategy, 208	Covered Call strategy, 25
exiting, 211	Covered Put strategy, 87
trading, 208–212	Covered Short Straddle strategy, 49
Modified Put Butterfly strategy, 212	Covered Short Strangle strategy, 54
exiting, 216	Diagonal Call strategy, 66
trading, 213–217	Diagonal Put strategy, 78
Ratio Call Spread strategy, 229	Guts strategy, 145
exiting, 232	Long Box strategy, 289
trading, 229–233	Long Call Butterfly strategy, 190
Ratio Put Spread strategy, 233	Long Call Condor strategy, 200
exiting, 237	Long Call Synthetic Straddle
trading, 234–238	strategy, 256
Short Call Synthetic Straddle	Long Combo strategy, 280
strategy, 263	Long Iron Butterfly strategy, 38
exiting, 266 trading, 263, 266	Long Put Butterfly strategy, 43
trading, 263–266	Long Put Butterfly strategy, 195 Long Put Condor strategy, 205
Short Combo strategy, 283	Long Put Synthetic Straddle
exiting, 286 trading, 283–286	strategy, 260
	Long Synthetic Future strategy, 273
Short Guts strategy, 185 exiting, 188	Modified Call Butterfly strategy, 210
	Modified Put Butterfly strategy, 214
trading, 185–188 Short Put Synthetic Straddle strategy	Put Ratio Backspread strategy, 226
exiting, 270	Ratio Call Spread strategy, 230
trading, 267–271	Ratio Can Spread strategy, 235
Short Synthetic Future strategy, 275	Short Call Butterfly strategy, 149
onon of initial i araic budge, 210	Short Can Dattering Strategy, 14)

Short Call Condor strategy, 158 I–J Short Call Synthetic Straddle strategy, 264 In the Money. See ITM Short Call Synthetic strategy, 268 income strategies, 21-22 Short Combo strategy, 284 Bear Call spread, 32 Short Guts strategy, 186 exiting, 36 Short Iron Butterfly strategy, 167 trading, 33-36 Short Iron Condor strategy, 172 Bear Put Ladder strategy, 115 Short Put Butterfly strategy, 154 Bull Call Ladder, 100 Short Put Condor strategy, 163 Bull Put spread, 28 Short Straddle strategy, 178 exiting, 32 Short Strangle strategy, 182 trading, 29–32 Short Synthetic Future strategy, 276 Calendar Call, 57 Straddle strategy, 124 exiting, 61 Strangle strategy, 129 trading, 57-62 Strap strategy, 140 Calendar Put, 70 Strip strategy, 135 exiting, 73 Synthetic Call strategy, 248 trading, 70-75 Synthetic Put strategy, 252 Covered Call, 23 Covered Call strategy F exiting, 27 trading, 23-28 futures Covered Put, 83 contracts, 5 exiting, 86 Long Box strategy, 287 trading, 83–87 exiting, 290 Covered Short Straddle, 46 trading, 28–291 Long Combo strategy, 279 trading, 47–51 Covered Short Strangle, 51 exiting, 282 exiting, 56 trading, 279–282 trading, 52-56 Long Synthetic Future strategy, 271 Diagonal Call, 63 exiting, 274 exiting, 67 trading, 272–274 trading, 64-69 Short Combo strategy, 283 Diagonal Put, 76 exiting, 286 exiting, 79-80 trading, 283-286 trading, 77–84 Short Synthetic Future strategy, 275 direction neutral. See direction neutral exiting, 278 market outlook trading, 275–278 Long Iron Butterfly, 37 exiting, 40 G–H trading, 37-41 Guts (volatility strategy), 143 Long Iron Condor, 41 exiting, 147 trading, 42–45 trading, 144–147 increasing yield horizontal spreads Calendar Call strategy, 57–62 Calendar Call, 57 Calendar Put strategy, 70–75 Covered Put strategy, 85–88

increasing yield (Contd.)	Straddle strategy, 121
Covered Short Straddle strategy,	exiting, 126
46–51	trading, 122–126
Covered Short Strangle strategy, 52-56	Strangle strategy, 127
Diagonal Call strategy, 64–69	exiting, 131
Diagonal Put strategy, 77–84	trading, 128–131
intermediate strategy	ITM (In the Money), 5
Bear Put spreads, 95	Calendar Put strategy, 71
Bull Call spreads, 90	Diagonal Call strategy, 65
intermediate traders	Diagonal Put strategy, 76
Bear Call spread strategy, 32	Guts strategy, 146
exiting, 36	Short Guts strategy, 187
trading, 33–36	0,
Bear Put spreads	1/ 1
exiting, 98	K–L
trading, 95–99	leverage
Bull Call spreads	long call, 8
exiting, 94	long put, 16
trading, 91–94	short put, 20
Bull Put spread strategy, 28	leveraged strategies, 219
exiting, 32	Call Ratio Backspread, 220
trading, 29–32	exiting, 223
Calendar Call strategy, 57	trading, 220–224
exiting, 61	Put Ratio Backspread, 224
trading, 57–62	exiting, 227
Collar strategy, 240	trading, 225–229
exiting, 245	Ratio Call Spread, 229
trading, 241–245	exiting, 232
Diagonal Call strategy, 63	trading, 229–233
exiting, 67	Ratio Put Spread, 233
trading, 64–69	exiting, 237
Long Call Butterfly strategy, 189	trading, 234–238
exiting, 192	liquidity
trading, 189–193	Bear Call Ladder strategy, 111
Long Iron Butterfly strategy, 37	Bear Call spread strategy, 34
exiting, 40	Bear Put Ladder strategy, 116
trading, 37–41	Bear Put spreads, 96
Long Iron Condor strategy, 41–45	Bull Call Ladder strategy, 101
Long Put Butterfly strategy, 193	Bull Call spreads, 92
exiting, 197	Bull Put Ladder strategy, 106
trading, 194–197	Bull Put spread strategy, 30
Short Call Butterfly strategy, 148	Calendar Call strategy, 59
exiting, 151	Calendar Put strategy, 71
trading, 148–151	Call Ratio Backspread strategy, 221
Short Put Butterfly strategy, 152	Collar strategy, 243
exiting, 156	Covered Call strategy, 25
trading, 153–156	Covered Put strategy, 85

Covered Short Straddle strategy, 48	Long Call Butterfly strategy, 189
Covered Short Strangle strategy, 54	exiting, 192
Diagonal Call strategy, 65	trading, 189–193
Diagonal Put strategy, 78	Long Call Condor strategy, 198
Guts strategy, 145	exiting, 202
Long Box strategy, 288	trading, 198–202
Long Call Butterfly strategy, 190	Long Call Synthetic Straddle
Long Call Condor strategy, 200	strategy, 254
Long Call Synthetic Straddle	exiting, 258
strategy, 256	trading, 255–258
Long Combo strategy, 280	long calls, 5
Long Iron Butterfly strategy, 38	selling, 8
Long Iron Condor strategy, 43	trading, 5–8
Long Put Butterfly strategy, 195	Long Combo strategy, 279
Long Put Condor strategy, 205	exiting, 282
Long Put Synthetic Straddle	trading, 279–282
strategy, 260	Long Iron Butterfly strategy, 37
Long Synthetic Future strategy, 272	exiting, 40
Modified Call Butterfly	trading, 37–41
strategy, 209	Long Iron Condor strategy, 41–45
Modified Put Butterfly strategy, 214	long options (taxation), 296–297
Put Ratio Backspread strategy, 226	Long Put Butterfly strategy, 193
Ratio Call Spread strategy, 230	exiting, 197
Ratio Put Spread strategy, 235	trading, 194–197
Short Call Butterfly strategy, 149	Long Put Condor strategy, 203
Short Call Condor strategy, 158	exiting, 207
Short Call Synthetic Straddle	trading, 203–207
strategy, 264	Long Put Synthetic Straddle
Short Call Synthetic strategy, 268	strategy, 258
Short Combo strategy, 284	exiting, 262
Short Guts strategy, 186	trading, 259–263
Short Iron Butterfly strategy, 167	long puts
Short Iron Condor strategy, 172	selling, 16
Short Put Butterfly strategy, 154	trading, 13
Short Put Condor strategy, 163	Long Synthetic Future strategy, 271
Short Straddle strategy, 178	exiting, 274
Short Strangle strategy, 182	trading, 272–274
Short Synthetic Future strategy, 276	loss
Straddle strategy, 124	Bear Call Ladder strategy, 112
Strangle strategy, 129	Bear Call spread strategy, 35
Strap strategy, 140	Bear Put Ladder strategy, 117
Strip strategy, 134	Bear Put spreads, 98
Synthetic Call strategy, 247	Bull Call Ladder strategy, 103
Synthetic Put strategy, 251	Bull Call spreads, 93
Long Box strategy, 287	Bull Put Ladder strategy, 107
exiting, 290	Bull Put spread strategy, 31
trading, 287–291	Calendar Call strategy, 60

loss (Contd.) Calendar Put strategy, 73 Call Ratio Backspread strategy, 223 Collar strategy, 244 Covered Call strategy, 27 Covered Put strategy, 88 Covered Short Straddle strategy, 50 Covered Short Strangle strategy, 56 Diagonal Call strategy, 67 Diagonal Put strategy, 79 Guts strategy, 146 Long Box strategy, 290 Long Call Butterfly strategy, 192 Long Call Condor strategy, 201 Long Call Synthetic Straddle strategy, 257 Long Combo strategy, 281 Long Iron Butterfly strategy, 40 Long Iron Condor strategy, 45 Long Put Butterfly strategy, 196 Long Put Condor strategy, 206 Long Put Synthetic Straddle strategy, 262 Long Synthetic Future strategy, 274 mitigation. See mitigation of loss Modified Call Butterfly strategy, 211 Modified Put Butterfly strategy, 216 Put Ratio Backspread strategy, 227 Ratio Call Spread strategy, 232 Ratio Put Spread strategy, 236 risk profile charts, 1 Short Call Butterfly strategy, 151 Short Call Condor strategy, 160 Short Call Synthetic Straddle strategy, 266 Short Call Synthetic strategy, 270 Short Combo strategy, 285 Short Guts strategy, 188 Short Iron Butterfly strategy, 169 Short Iron Condor strategy, 173 Short Put Butterfly strategy, 155 Short Put Condor strategy, 164 Short Straddle strategy, 179 Short Strangle strategy, 183 Short Synthetic Future strategy, 277

Straddle strategy, 125

Strangle strategy, 131

Strap strategy, 141 Strip strategy, 136 Synthetic Call strategy, 249 Synthetic Put strategy, 253

M

market outlook

Bear Call Ladder strategy, 110 Bear Call spread strategy, 33 Bear Put Ladder strategy, 115 Bear Put spreads, 96 Bull Call Ladder strategy, 100 Bull Call spreads, 91 Bull Put Ladder strategy, 105 Bull Put spread strategy, 29 Calendar Call strategy, 58, 71 Call Ratio Backspread strategy, 220 Collar strategy, 242 Covered Call strategy, 24 Covered Put strategy, 86 Covered Short Straddle strategy, 48 Covered Short Strangle strategy, 53 Diagonal Call strategy, 65 Diagonal Put strategy, 77 Guts strategy, 144 Long Box strategy, 288 Long Call Butterfly strategy, 189 Long Call Condor strategy, 199 Long Call Synthetic Straddle strategy, 255 Long Combo strategy, 279 Long Iron Butterfly strategy, 38 Long Iron Condor strategy, 42 Long Put Butterfly strategy, 194 Long Put Condor strategy, 204 Long Put Synthetic Straddle strategy, 259 Long Synthetic Future strategy, 272 Modified Call Butterfly strategy, 209 Modified Put Butterfly strategy, 213 Put Ratio Backspread strategy, 225 Ratio Call Spread strategy, 230 Ratio Put Spread strategy, 234 Short Call Butterfly strategy, 149

Short Call Condor strategy, 158 Long Put Butterfly strategy, 197 Long Put Condor strategy, 207 Short Call Synthetic Straddle strategy, 264 Short Call Synthetic strategy, 268 Long Put Synthetic Straddle strategy, 262 Short Combo strategy, 283 Long Synthetic Future strategy, 274 Short Guts strategy, 185 Modified Call Butterfly strategy, 211 Short Iron Butterfly strategy, 167 Modified Put Butterfly strategy, 216 Short Iron Condor strategy, 171 Put Ratio Backspread strategy, 228 Ratio Call Spread strategy, 232 Short Put Butterfly strategy, 153 Short Put Condor strategy, 162 Ratio Put Spread strategy, 237 Short Put strategy, 17 Short Call Butterfly strategy, 151 Short Straddle strategy, 177 Short Call Condor strategy, 160 Short Strangle strategy, 181 Short Call Synthetic Straddle Short Synthetic Future strategy, 275 strategy, 266 Straddle strategy, 123 Short Call Synthetic strategy, 270 Strangle strategy, 128 Short Combo strategy, 286 Strap strategy, 139 Short Guts strategy, 188 Strip strategy, 134 Short Iron Butterfly strategy, 169 Synthetic Call strategy, 247 Short Iron Condor strategy, 174 Synthetic Put strategy, 251 Short Put Butterfly strategy, 156 married puts. See Covered Put strategy Short Put Condor, 165 mitigation of loss Short Straddle strategy, 180 Bear Call Ladder strategy, 113 Short Strangle strategy, 184 Bear Call spread strategy, 36 Short Synthetic Future strategy, 278 Straddle strategy, 126 Bear Put spreads, 98 Bull Call Ladder strategy, 103 Strangle strategy, 131 Bull Call spread strategy, 94 Strap strategy, 142 Bull Put Ladder strategy, 108 Strip strategy, 136 Synthetic Call strategy, 249 Bull Put spread strategy, 32 Calendar Call strategy, 61 Synthetic Put strategy, 253 Modified Call Butterfly strategy, 208 Calendar Put strategy, 73 Call Ratio Backspread strategy, 223 exiting, 211 Collar strategy, 245 trading, 208-212 Covered Call strategy, 27 Modified Put Butterfly strategy, 212 Covered Put strategy, 87 exiting, 216 Covered Short Straddle strategy, 50 trading, 213–217 Covered Short Strangle strategy, 56 Diagonal Call strategy, 67 Diagonal Put strategy, 79 Guts strategy, 147 naked calls, trading, 9–10 Long Box strategy, 290 naked puts, trading, 16–19 Long Call Butterfly strategy, 192 net credit transactions Long Call Condor strategy, 202 Bear Call Ladder strategy, 110 Long Call Synthetic Straddle Bear Call spread strategy, 34 strategy, 258 Bull Put Ladder strategy, 105 Long Combo strategy, 282 Bull Put spread strategy, 29

Call Ratio Backspread strategy, 221

Covered Put strategy, 86

Long Iron Butterfly strategy, 40

Long Iron Condor strategy, 45

net credit transactions (Contd.)	Short Iron Butterfly strategy, 167
Long Call Synthetic Straddle	Short Iron Condor strategy, 172
strategy, 256	Straddle strategy, 123
Long Iron Butterfly strategy, 38	Strangle strategy, 129
Long Iron Condor strategy, 43	Strap strategy, 139
Modified Put Butterfly strategy, 214	Strip strategy, 134
Put Ratio Backspread strategy, 225	Synthetic Call strategy, 247
Ratio Call Spread strategy, 230	neutral (direction) market outlook
Ratio Put Spread strategy, 234	Long Iron Butterfly strategy, 38
Short Call Butterfly strategy, 149	Long Iron Condor strategy, 42
Short Call Condor strategy, 158	neutral market outlook
Short Call Synthetic strategy, 268	Long Call Synthetic Straddle
Short Combo strategy, 283	strategy, 255
Short Guts strategy, 186	Long Put Synthetic Straddle
Short Put Butterfly strategy, 153	strategy, 259
Short Put Condor strategy, 162	neutral to bearish market outlook
Short Straddle strategy, 178	Bear Call spread strategy, 33
Short Strangle strategy, 176 Short Strangle strategy, 182	Covered Put strategy, 86
Short Stratigle strategy, 162 Short Synthetic Future strategy, 276	Ratio Call Spread strategy, 230
Synthetic Put strategy, 251	Strip strategy, 134
net debit transactions	neutral to bullish market outlook
Bear Call Ladder strategy, 110	Bull Put spread strategy, 29
Bear Put Ladder strategy, 115	Calendar Call strategy, 58, 71
Bear Put spreads, 96	Covered Call strategy, 24
Bull Call Ladder strategy, 101	Ratio Put Spread strategy, 234
Bull Call spreads, 91	Strap strategy, 139
Bull Put Ladder strategy, 105	novice traders
Calendar Call strategy, 58	Covered Call strategy, 23
	exiting, 27
Calendar Put strategy, 71	e e e e e e e e e e e e e e e e e e e
Collar strategy, 242	trading, 23–28 Synthetic Call strategy, 246
Covered Call strategy, 25 Covered Short Straddle strategy, 48	
Covered Short Strandle strategy, 48	exiting, 249
Covered Short Strangle strategy, 53 Diagonal Call strategy, 65	trading, 246–250 Synthetic Put strategy, 250
Diagonal Put strategy, 78	exiting, 253
Guts strategy, 145 Long Box strategy, 288	trading, 251–254
Long Call Butterfly strategy, 190	
	0
Long Call Condor strategy, 199 Long Combo strategy, 279	Offsetting Positions (taxation) 208
Long Put Butterfly strategy, 194	Offsetting Positions (taxation), 298
	OTM (Out of the Money), 5
Long Put Condor strategy, 204	Bear Put enreads 97
Long Put Synthetic Straddle strategy, 260	Bear Put spreads, 97
Long Synthetic Future strategy, 272	Bull Call carrada 92
Modified Call Butterfly strategy, 209 Short Call Synthotic Straddle	Bull Call spreads, 92 Bull Put Ladder strategy, 106
Short Call Synthetic Straddle	Bull Put Ladder strategy, 106
strategy, 264	Bull Put spread strategy, 29

Calendar Call strategy, 59	Long Put Condor strategy, 206
Covered Call strategy, 25	Long Put Synthetic Straddle
Covered Put strategy, 84–87	strategy, 261
Covered Short Strangle strategy, 52–54	Long Synthetic Future strategy, 274
Diagonal Call strategy, 65	Modified Call Butterfly strategy, 211
Diagonal Put strategy, 76	Modified Put Butterfly strategy, 215
Long Iron Butterfly strategy, 37	Put Ratio Backspread strategy, 227
Long Iron Condor strategy, 42	Ratio Call Spread strategy, 232
Short Strangle strategy, 184	Ratio Put Spread strategy, 236
outlook. See market outlook	risk profile charts, 1
	Short Call Butterfly strategy, 151
D	Short Call Condor strategy, 160
Р	Short Call Synthetic Straddle
prices	strategy, 265
decline in short call strategy, 10	Short Call Synthetic strategy, 270
rise in long call strategy, 6	Short Combo strategy, 285
strike. See strike price	Short Guts strategy, 187
profile charts (risk), 1	Short Iron Butterfly strategy, 169
profit	Short Iron Condor strategy, 173
Bear Call Ladder strategy, 112	Short Put Butterfly strategy, 155
Bear Call spread strategy, 35	Short Put Condor strategy, 164
Bear Put Ladder strategy, 117	Short Straddle strategy, 179
Bear Put spreads, 98	Short Strangle strategy, 183
Bull Call Ladder strategy, 102	Short Synthetic Future strategy, 277
Bull Call spreads, 93	sideways strategies. See sideways
Bull Put Ladder strategy, 107	strategies
Bull Put spread strategy, 31	Straddle strategy, 125
Calendar Call strategy, 60	Strangle strategy, 130
Calendar Put strategy, 72	Strap strategy, 141
Call Ratio Backspread strategy, 222	Strip strategy, 136
Collar strategy, 244	Synthetic Call strategy, 249
Covered Call strategy, 26	Synthetic Put strategy, 253
Covered Put strategy, 87	Put Ratio Backspread strategy, 224
Covered Short Straddle strategy, 50	exiting, 227
Covered Short Strangle strategy, 55	trading, 225–229
Diagonal Call strategy, 67	puts
Diagonal Put strategy, 79	Bear Put Ladder strategy, 114
Guts strategy, 146	exiting, 118
Long Box strategy, 290	trading, 114–118
Long Call Butterfly strategy, 192	Bear Put spread strategy, 32
Long Call Condor strategy, 201	Bear Put spreads
Long Call Synthetic Straddle	exiting, 98
strategy, 257	trading, 95–99
Long Combo strategy, 281	Bull Put Ladder strategy, 104
Long Iron Butterfly strategy, 40	exiting, 108
Long Iron Condor strategy, 44	trading, 104–108
Long Put Butterfly strategy, 196	Bull Put spread strategy, 28–32
Long I at Dutterny Strategy, 170	Dun i ui spieau siiaiegy, 20–32

puts (Contd.)	Put Ratio Backspread strategy, 224
buying, 4	exiting, 227
Calendar Put strategy, 70	trading, 225–229
exiting, 73	Ratio Put Spread strategy, 233
trading, 70–75	exiting, 237
Collar strategy, 240	trading, 234–238
exiting, 245	short
trading, 241–245	buying, 20
Covered Put strategy, 84	trading, 16–19
exiting, 88	Short Call Synthetic Straddle strategy
trading, 84–88	exiting, 270
Covered Short Straddle strategy, 46–51	trading, 267–271
Covered Short Strangle strategy, 51	Short Combo strategy, 283
exiting, 56	exiting, 286
trading, 52–56	trading, 283–286
Diagonal Put strategy, 76	Short Iron Butterfly strategy, 166
exiting, 79–80	Short Put Butterfly strategy, 152
trading, 77–84	exiting, 156
long	trading, 153–156
selling, 16	Short Put Condor strategy, 161
trading, 13	exiting, 165
Long Box strategy, 287	trading, 162–165
exiting, 290	Short Synthetic Future strategy, 275
trading, 287–291	exiting, 278
Long Combo strategy, 279	trading, 275–278
exiting, 282	strike price. See strike price
trading, 279–282	Synthetic Put strategy, 250
Long Iron Butterfly strategy, 37	exiting, 253
exiting, 40	trading, 251–254
trading, 37–41	writing, 4
Long Iron Condor strategy, 41–45	
Long Put Butterfly strategy, 193	Q-R
exiting, 197	qualified status of Covered Calls
trading, 194–197	(taxation), 299
Long Put Condor strategy, 203	(tuxution), 255
exiting, 207	ratio backspreads. See backspreads
trading, 203–207	Ratio Call Spread strategy, 229
Long Put Synthetic Straddle strategy,	exiting, 232
258	trading, 229–233
exiting, 262	Ratio Put Spread strategy, 233
trading, 259–263	exiting, 237
Long Synthetic Future strategy, 271	trading, 234–238
exiting, 274	rationale
trading, 272–274	for Bear Call Ladder strategy, 110
married (taxation), 299	for Bear Call spread strategy, 33
Modified Put Butterfly strategy, 212	for Bear Put Ladder strategy, 115
exiting, 216	for Bear Put spreads, 96
trading, 213–217	for Bull Call Ladder strategy, 100

for Bull Call spreads, 91 for Strangle strategy, 128 for Bull Put Ladder strategy, 105 for Strap strategy, 139 for Bull Put spread strategy, 29 for Strip strategy, 134 for Calendar Call strategy, 58 for Synthetic Call strategy, 247 for Calendar Put strategy, 71 for Synthetic Put strategy, 251 for Call Ratio Backspread strategy, 221 reward for Collar strategy, 242 Bear Call strategy, 34 for Covered Call strategy, 24-25 Bull Put strategy, 30 Calendar Call strategy, 58 for Covered Put strategy, 86 for Covered Short Straddle strategy, 48 Calendar Put strategy, 71 for Covered Short Strangle strategy, 53 Covered Call strategy, 25 for Diagonal Call strategy, 65 Covered Put strategy, 86 Covered Short Straddle strategy, 48 for Diagonal Put strategy, 77 for Guts strategy, 144 Covered Short Strangle strategy, 53 for Long Box strategy, 288 Diagonal Call strategy, 65 Diagonal Put strategy, 77 for Long Call Butterfly strategy, 190 for Long Call Condor strategy, 199 Long Iron Butterfly strategy, 38 for Long Call Synthetic Straddle Long Iron Condor strategy, 43 strategy, 255 risk for Long Combo strategy, 279 Bear Call Ladder strategy, 111 for Long Iron Butterfly strategy, 38 Bear Call spread strategy, 34 for Long Iron Condor strategy, 42 Bear Put Ladder strategy, 116 for Long Put Butterfly strategy, 194 Bear Put spreads, 97 Bull Call Ladder strategy, 102 for Long Put Condor strategy, 204 for Long Put Synthetic Straddle Bull Call spreads, 92 Bull Put Ladder strategy, 106 strategy, 260 Bull Put spread strategy, 30 for Long Synthetic Future strategy, 272 for Modified Call Butterfly strategy, 209 Calendar Call strategy, 58 for Modified Put Butterfly strategy, 214 Calendar Put strategy, 71 for Put Ratio Backspread strategy, 225 Call Ratio Backspread strategy, 222 for Ratio Call Spread strategy, 230 Collar strategy, 243 for Ratio Put Spread strategy, 234 Covered Call strategy, 25–26 for Short Call Butterfly strategy, 149 Covered Put strategy, 86 for Short Call Condor strategy, 158 Covered Short Straddle strategy, 48-49 for Short Call Synthetic Straddle Covered Short Strangle strategy, 53 strategy, 264 Diagonal Call strategy, 65 for Short Call Synthetic strategy, 268 Diagonal Put strategy, 77 for Short Combo strategy, 283 Guts strategy, 145 for Short Guts strategy, 186 Long Box strategy, 289 for Short Iron Butterfly strategy, 167 Long Call Butterfly strategy, 191 Long Call Condor strategy, 200 for Short Iron Condor strategy, 171 for Short Put Butterfly strategy, 153 Long Call Synthetic Straddle strategy, 256 for Short Put Condor strategy, 162 for short put strategy, 17 Long Combo strategy, 280 for Short Straddle strategy, 178 Long Iron Butterfly strategy, 38–39 Long Iron Condor strategy, 43-44 for Short Strangle strategy, 182 for Short Synthetic Future strategy, 275 Long Put Butterfly strategy, 195 for Straddle strategy, 123 Long Put Condor strategy, 205

risk (Contd.)	Call Ratio Backspread strategy, 221
Long Put Synthetic Straddle	Collar strategy, 243
strategy, 261	Covered Call strategy, 25
Long Synthetic Future strategy, 273	Covered Put strategy, 87
Modified Call Butterfly strategy, 210	Covered Short Straddle strategy, 49
Modified Put Butterfly strategy, 215	Covered Short Strangle strategy, 54
profile charts, 1	Diagonal Call strategy, 66
profile lines, 2	Diagonal Put strategy, 78
Put Ratio Backspread strategy, 226	Guts strategy, 145
Ratio Call Spread strategy, 231	Long Box strategy, 289
Ratio Put Spread strategy, 235	Long Call Butterfly strategy, 190
Short Call Butterfly strategy, 150	Long Call Condor strategy, 200
Short Call Condor strategy, 159	Long Call Synthetic Straddle
Short Call Synthetic Straddle	strategy, 256
strategy, 265	Long Combo strategy, 280
Short Call Synthetic strategy, 269	Long Iron Butterfly strategy, 38
•	
Short Couts strategy, 284	Long Iron Condor strategy, 43
Short Guts strategy, 187	Long Put Gondon strategy, 195
Short Iron Butterfly strategy, 168	Long Put Condor strategy, 205
Short Iron Condor strategy, 172	Long Put Synthetic Straddle
Short Put Butterfly strategy, 154	strategy, 260
Short Put Condor strategy, 163	Long Synthetic Future strategy, 273
Short Straddle strategy, 178	Modified Call Butterfly strategy, 210
Short Strangle strategy, 182	Modified Put Butterfly strategy, 214
Short Synthetic Future strategy, 276	Put Ratio Backspread strategy, 226
Straddle strategy, 124	Ratio Call Spread strategy, 230
Strangle strategy, 130	Ratio Put Spread strategy, 235
Strap strategy, 140	Short Call Butterfly strategy, 149
Strip strategy, 135	Short Call Condor strategy, 158
Synthetic Call strategy, 248	Short Call Synthetic Straddle
Synthetic Put strategy, 252	strategy, 264
Rule of the Opposites, 3	Short Call Synthetic strategy, 268
	Short Combo strategy, 284
C	Short Guts strategy, 186
\$	Short Iron Butterfly strategy, 167
selection	Short Iron Condor strategy, 172
of options	Short Put Butterfly strategy, 154
Bear Call Ladder strategy, 111	Short Put Condor strategy, 163
Bear Call spread strategy, 34	Short Straddle strategy, 178
Bear Put Ladder strategy, 116	Short Strangle strategy, 182
Bear Put spreads, 97	Short Synthetic Future strategy, 276
Bull Call Ladder strategy, 101	Straddle strategy, 124
Bull Call spreads, 92	Strangle strategy, 129
Bull Put Ladder strategy, 106	Strap strategy, 140
Bull Put spread strategy, 30	Strip strategy, 140
Calendar Call strategy, 59	Synthetic Call strategy, 248
0,	Synthetic Can strategy, 248 Synthetic Put strategy, 252
Calendar Put strategy, 71	symmene i ui sitalegy, 232

of stock	Short Put Butterfly strategy, 154
Bear Call Ladder strategy, 111	Short Put Condor strategy, 163
Bear Call spread strategy, 34	Short Straddle strategy, 178
Bear Put Ladder strategy, 116	Short Strangle strategy, 182
Bear Put spreads strategy, 96	Short Synthetic Future strategy, 276
Bull Call Ladder strategy, 101	Straddle strategy, 124
Bull Call spreads, 92	Strangle strategy, 129
Bull Put Ladder strategy, 106	Strap strategy, 140
Bull Put spread strategy, 30	Strip strategy, 134
Calendar Call strategy, 59	Synthetic Call strategy, 247
Calendar Put strategy, 71	Synthetic Put strategy, 251
Call Ratio Backspread strategy, 221	selling. See also mitigation of loss; trading
Collar strategy, 243	Bull Put spreads, 32
Covered Call strategy, 25	long calls, 8
Covered Put strategy, 86	long puts, 16
Covered Short Straddle strategy, 48	Short Call Butterfly (volatility
Covered Short Strangle strategy, 54	strategy), 148
Diagonal Call strategy, 65	exiting, 151
Diagonal Put strategy, 78	trading, 148–151
Guts strategy, 145	Short Call Condor (volatility strategy), 157
Long Box strategy, 288	exiting, 160
Long Call Butterfly strategy, 190	trading, 157–161
Long Call Condor strategy, 200	Short Call Synthetic Straddle strategy, 263
Long Call Synthetic Straddle	exiting, 266
strategy, 256	trading, 263–266
Long Combo strategy, 280	short calls
Long Iron Butterfly strategy, 38	buying, 12
Long Iron Condor strategy, 43	trading, 9–10
Long Put Butterfly strategy, 195	Short Combo strategy, 283
Long Put Condor strategy, 205	exiting, 286
Long Put Synthetic Straddle	trading, 283–286
strategy, 260	Short Guts strategy, 185
Long Synthetic Future strategy, 272	exiting, 188
Modified Call Butterfly strategy, 209	trading, 185–188
Modified Put Butterfly strategy, 214	Short Iron Butterfly (volatility
Put Ratio Backspread strategy, 226	strategy), 166
Ratio Call Spread strategy, 230	exiting, 169
Ratio Put Spread strategy, 235	trading, 166–169
Short Call Butterfly strategy, 149	Short Iron Condor (volatility
Short Call Condor strategy, 158	strategy), 170
Short Call Synthetic Straddle	exiting, 174
strategy, 264	trading, 171–174
Short Call Synthetic strategy, 268	short options (taxation), 297
Short Combo strategy, 284	Short Put Butterfly (volatility
Short Guts strategy, 186	strategy), 152
Short Iron Butterfly strategy, 167	exiting, 156
Short Iron Condor strategy, 172	trading, 153–156
<i>U</i> ,	<i>O</i> ,

Short Put Condor (volatility strategy), 161	simple capital gains taxation, 294
exiting, 165	spreads
trading, 162–165	Bear Call, 32
Short Put Synthetic Straddle strategy	exiting, 36
exiting, 270	trading, 33–36
trading, 267–271	Bull Put, 28
short puts	exiting, 32
buying, 20	trading, 29–32
trading, 16–19	horizontal, 69
Short Straddle strategy, 177	leveraged strategy, 219
exiting, 180	Call Ratio Backspread, 220–224
trading, 178–180	Put Ratio Backspread, 224–229
Short Strangle strategy, 180	Ratio Call Spread, 229–233
exiting, 184	Ratio Put Spread, 233–238
trading, 181–184	Long Iron Butterfly
Short Synthetic Future strategy, 275	exiting, 40
exiting, 278	trading, 37–41
trading, 275–278	Long Iron Condor, 41–45
shorting stocks (taxation), 295	vertical, 89
sideways strategies, 175	Bear Put, 95. See also Bear Put spreads
Long Call Butterfly, 189	Bull Call, 90. See also Bull Call spreads
exiting, 192	stocks
trading, 189–193	Bear Call spread strategy, 34
Long Call Condor, 198	Bear Put Ladder strategy, 116
exiting, 202	Bear Put spread strategy, 96
trading, 198–202	Bull Call Ladder strategy, 101
Long Put Butterfly, 193	Bull Call spread strategy, 92
exiting, 197	Bull Put Ladder strategy, 106
trading, 194–197	Bull Put spread strategy, 30
Long Put Condor, 203	Calendar Call strategy, 59
exiting, 207	Calendar Put strategy, 71
trading, 203–207	Call Ratio Backspread strategy, 221
Modified Call Butterfly, 208	Collar strategy, 243
exiting, 211	Covered Call strategy, 25
trading, 208–212	Covered Put strategy, 86
Modified Put Butterfly, 212	Covered Short Straddle strategy, 48
exiting, 216	Covered Short Strangle strategy, 54
trading, 213–217	Diagonal Call strategy, 65
Short Guts, 185	Diagonal Put strategy, 78
exiting, 188	Guts strategy, 145
trading, 185–188	Long Box strategy, 288
Short Straddle, 177	Long Call Butterfly strategy, 190
exiting, 180	Long Call Condor strategy, 200
trading, 178–180	Long Call Synthetic Straddle
Short Strangle, 180	strategy, 256
exiting, 184	Long Combo strategy, 280
trading, 181–184	Long Iron Butterfly strategy, 38

Long Iron Condor strategy, 43	strategies
Long Put Butterfly strategy, 195	analysis of, 3
Long Put Condor strategy, 205	basic, 1
Long Put Synthetic Straddle	calls, 5
strategy, 260	income, 21–22
Long Synthetic Future strategy, 272	Bear Call spread, 32
Modified Call Butterfly strategy, 209	Bull Put spread, 28
Modified Put Butterfly strategy, 214	Calendar Call, 57
prices, 9. See also prices	Calendar Put, 70
Put Ratio Backspread strategy, 226	Covered Called, 23
Ratio Call Spread strategy, 230	Covered Put, 84
Ratio Put Spread strategy, 235	Covered Short Straddle, 46
Short Call Butterfly strategy, 149	Covered Short Strangle, 51
Short Call Condor strategy, 158	Diagonal Call, 63
Short Call Synthetic Straddle	Diagonal Put, 76
strategy, 264	Long Iron Butterfly, 37
Short Call Synthetic strategy, 268	Long Iron Condor, 41
Short Combo strategy, 284	long calls
Short Guts strategy, 186	selling, 8
Short Iron Butterfly strategy, 167	trading, 5–8
Short Iron Condor strategy, 172	long puts
Short Put Butterfly strategy, 154	selling, 16
Short Put Condor strategy, 163	trading, 13
short put strategy, 18	short calls
Short Straddle strategy, 178	buying, 12
Short Strangle strategy, 182	trading, 9–10
Short Synthetic Future strategy, 276	short puts
sideways strategies, 175	buying, 20
Straddle strategy, 124	trading, 16–19
Strangle strategy, 129	strike price
Strap strategy, 140	Bear Call Ladder strategy, 111
Strip strategy, 134	Bear Call spread strategy, 34
Synthetic Call strategy, 247	Bear Put Ladder strategy, 116
Synthetic Put strategy, 251	Bear Put spreads, 97
taxation on	Bull Call Ladder strategy, 101
shorting stocks, 295	Bull Call spreads, 92
simple capital gains, 294	Bull Put Ladder strategy, 106
wash sales, 295	Bull Put spread strategy, 30
Straddle (volatility strategy), 121	Calendar Call strategy, 59
exiting, 126	Calendar Put strategy, 71
trading, 122–126	Call Ratio Backspread strategy, 221
Strangle (volatility strategy), 127	Collar strategy, 243
exiting, 131	Covered Call strategy, 25
trading, 128–131	Covered Put strategy, 87
Strap (volatility strategy), 137–138	Covered Short Straddle strategy, 49
exiting, 142	Covered Short Strangle strategy, 54
trading, 138–141	Diagonal Call strategy, 66

strike price (Contd.)	synthetic calls (taxation), 299
Diagonal Put strategy, 78	Synthetic Put strategy, 250
Guts strategy, 145	exiting, 253
Long Box strategy, 289	trading, 251–254
Long Call Butterfly strategy, 190	synthetic strategy, 239–240
Long Call Condor strategy, 200	Collar, 240
Long Call Synthetic Straddle	exiting, 245
strategy, 256	trading, 241–245
Long Combo strategy, 280	Long Box, 287
Long Iron Butterfly strategy, 38	exiting, 290
Long Iron Condor strategy, 43	trading, 287–291
Long Put Butterfly strategy, 195	Long Call Synthetic Straddle, 254
Long Put Condor strategy, 205	exiting, 258
Long Put Synthetic Straddle	trading, 255–258
strategy, 260	Long Combo, 279
Long Synthetic Future strategy, 273	exiting, 282
Modified Call Butterfly strategy, 210	trading, 279–282
Modified Put Butterfly strategy, 214	Long Put Synthetic Straddle, 258
Put Ratio Backspread strategy, 226	exiting, 262
Ratio Call Spread strategy, 230	trading, 259–263
Ratio Put Spread strategy, 235	Long Synthetic Future, 271
Short Call Butterfly strategy, 149	exiting, 274
Short Call Condor strategy, 158	trading, 272–274
Short Call Synthetic Straddle	Short Call Synthetic Straddle, 263
strategy, 264	exiting, 266
Short Call Synthetic strategy, 268	trading, 263–266
Short Combo strategy, 284	Short Combo, 283
Short Guts strategy, 186	exiting, 286
Short Iron Butterfly strategy, 167	trading, 283–286
Short Iron Condor strategy, 172	Short Put Synthetic Straddle
Short Put Butterfly strategy, 154	exiting, 270
Short Put Condor strategy, 163	trading, 267–271
short put strategy, 18	Short Synthetic Future, 275
Short Straddle strategy, 178	exiting, 278
Short Strangle strategy, 182	trading, 275–278
Short Synthetic Future strategy, 276	Synthetic Call, 246
Straddle strategy, 124	exiting, 249
Strangle strategy, 129	trading, 246–250
Strap strategy, 140	Synthetic Put, 250
Strip strategy, 135	exiting, 253
Synthetic Call strategy, 248	trading, 251–254
Synthetic Put strategy, 252	
Strip (volatility strategy), 132–133	Т
exiting, 136	<u>-</u>
trading, 133–136	taxation
Synthetic Call strategy, 246	on options
exiting, 249	Covered Calls, 299–301
trading, 246–250	long options, 296–297

short options, 297 Short Iron Butterfly strategy, 167 synthetic calls, 299 Short Iron Condor strategy, 172 on stocks Short Put Butterfly strategy, 154 shorting stocks, 295 Short Put Condor strategy, 163 simple capital gains, 294 Short Straddle strategy, 178 wash sales, 295 Short Strangle strategy, 182 Short Synthetic Future strategy, 276 time decay Bear Call spread strategy, 34 Straddle strategy, 124 Bear Put Ladder strategy, 115 Strangle strategy, 129 Bear Put spread strategy, 96 Strap strategy, 140 Bull Call Ladder strategy, 101 Strip strategy, 134 Bull Call spread strategy, 91 Synthetic Call strategy, 247 Synthetic Put strategy, 251 Bull Put Ladder strategy, 105 Bull Put spread strategy, 30 time period of trade Calendar Call strategy, 59 Bear Call Ladder strategy, 111 Calendar Put strategy, 71 Bull Put Ladder strategy, 105 Call Ratio Backspread strategy, 221 Call Ratio Backspread strategy, 221 Collar strategy, 242 Collar strategy, 243 Covered Call strategy, 25 Long Call Butterfly strategy, 190 Covered Put strategy, 86 Long Call Condor strategy, 200 Covered Short Straddle strategy, 48 Long Call Synthetic Straddle Covered Short Strangle strategy, 54 strategy, 256 Diagonal Call strategy, 65 Long Combo strategy, 280 Diagonal Put strategy, 77 Modified Call Butterfly strategy, 209 Modified Put Butterfly strategy, 214 Guts strategy, 145 Long Box strategy, 288 Put Ratio Backspread strategy, 226 Long Call Butterfly strategy, 190 Ratio Call Spread strategy, 230 Short Call Condor strategy, 158 Long Call Condor strategy, 199 Long Call Synthetic Straddle Short Call Synthetic Straddle strategy, 256 strategy, 264 Long Combo strategy, 280 Short Guts strategy, 186 Long Iron Butterfly strategy, 38 Short Iron Butterfly strategy, 167 Long Iron Condor strategy, 43 Short Iron Condor strategy, 172 Long Put Butterfly strategy, 195 Short Put Butterfly strategy, 154 Long Put Condor strategy, 205 Short Put Condor strategy, 163 Long Synthetic Future strategy, 272 Short Straddle strategy, 178 Modified Call Butterfly strategy, 209 Short Strangle strategy, 182 Modified Put Butterfly strategy, 214 Short Synthetic Future strategy, 276 Put Ratio Backspread strategy, 226 time period to trade Ratio Call Spread strategy, 230 Bear Call spread strategy, 34 Ratio Put Spread strategy, 235 Bear Put Ladder strategy, 115 Short Call Butterfly strategy, 149 Bear Put spreads, 96 Bull Call Ladder strategy, 101 Short Call Condor strategy, 158 Short Call Synthetic Straddle Bull Call spreads, 92 strategy, 264 Bull Put spread strategy, 30 Short Call Synthetic strategy, 268 Calendar Call strategy, 59 Short Combo strategy, 284 Calendar Put strategy, 71

Covered Call strategy, 25

Short Guts strategy, 186

time period to trade (Contd.)	Long Call Butterfly strategy, 189–193
Covered Put strategy, 85	Long Call Condor strategy, 198–202
Covered Short Straddle strategy, 48	Long Call Synthetic Straddle strategy,
Covered Short Strangle strategy, 54	255–258
Diagonal Call strategy, 65	long calls, 5–8
Diagonal Put strategy, 77	Long Combo strategy, 279–282
Guts strategy, 145	Long Iron Butterfly, 37–41
Long Box strategy, 288	Long Iron Condor, 42–45
Long Iron Butterfly strategy, 38	Long Put Butterfly strategy, 194–197
Long Iron Condor strategy, 43	Long Put Condor strategy, 203–207
Long Put Butterfly strategy, 195	Long Put Synthetic Straddle strategy,
Long Put Condor strategy, 205	259–263
Long Put Synthetic Straddle	long puts, 13
strategy, 260	Long Synthetic Future strategy, 272–274
Long Synthetic Future strategy, 272	Modified Call Butterfly strategy,
Ratio Put Spread strategy, 235	208–212
Short Call Butterfly strategy, 149	Modified Put Butterfly strategy,
Short Call Synthetic strategy, 268	213–217
Short Combo strategy, 284	Put Ratio Backspread strategy, 225–229
short put strategy, 18	Ratio Call Spread strategy, 229–233
Straddle strategy, 124	Ratio Put Spread strategy, 234–238
Strangle strategy, 129	risk profile charts, 1
Strap strategy, 140	Short Call Butterfly strategy, 148–151
Strip strategy, 134	Short Call Condor strategy, 157–161
Synthetic Call strategy, 247	Short Call Synthetic Straddle strategy,
Synthetic Put strategy, 251	263–266
trading	Short Call Synthetic strategy, 267–271
Bear Call Ladder strategy, 109–113	short calls, 9–10
Bear Call spread strategy, 33–36	Short Combo strategy, 283–286
Bear Put Ladder strategy, 114–118	Short Guts strategy, 185–188
Bear Put spreads, 95–99	Short Iron Butterfly strategy, 166–169
Bull Call Ladder strategy, 100–103	Short Iron Condor strategy, 171–174
Bull Call spread strategy, 91–94	Short Put Butterfly strategy, 153–156
Bull Put Ladder strategy, 104–108	Short Put Condor strategy, 162–165
Bull Put spread strategy, 29–32	short puts, 16–19
Calendar Call strategy, 57–62	Short Straddle strategy, 178–180
Calendar Put strategy, 70–75	Short Strangle strategy, 181–184
Call Ratio Backspread strategy, 220–224	Short Synthetic Future strategy, 275–278
Collar strategy, 241–245	Straddle strategy, 122–126
Covered Call strategy, 23–28	Strangle strategy, 128–131
Covered Put strategy, 84–88	Strap strategy, 138–141
Covered Short Straddle, 47–51	Strip strategy, 133–136
Covered Short Strangle, 52–56	Synthetic Call strategy, 246–250
Diagonal Call strategy, 64–69	Synthetic Put strategy, 251–254
	Trading Plan
Guts strategy, 144–147	long call strategy, 5
Long Box strategy, 287–291	short call strategy, 9

transactions	Long Combo strategy, 279
net credit	Long Put Butterfly strategy, 194
Bear Call Ladder strategy, 110	Long Put Condor strategy, 204
Bear Call spread strategy, 34	Long Put Synthetic Straddle
Bull Put Ladder strategy, 105	strategy, 260
Bull Put spread strategy, 29	Long Synthetic Future strategy, 272
Call Ratio Backspread strategy, 221	Modified Call Butterfly strategy, 20
Covered Put strategy, 86	Short Call Synthetic Straddle
Long Call Synthetic Straddle	strategy, 264
strategy, 256	Short Iron Butterfly strategy, 167
Long Iron Butterfly strategy, 38	Short Iron Condor strategy, 172
Long Iron Condor strategy, 43	Straddle strategy, 123
Modified Put Butterfly	Strangle strategy, 129
strategy, 214	Strap strategy, 139
Put Ratio Backspread strategy, 225	Strip strategy, 134
Ratio Call Spread strategy, 230	Synthetic Call strategy, 247
Ratio Put Spread strategy, 234	3
Short Call Butterfly strategy, 149	
Short Call Condor strategy, 158	U–V
Short Call Synthetic strategy, 268	
Short Combo strategy, 283	uncapped rewards, 6. See also reward
Short Guts strategy, 186	uncapped risk. See also risk
Short Put Butterfly strategy, 153	long put strategy, 14
Short Put Condor strategy, 162	short call strategy, 10
Short Straddle strategy, 178	vertical spreads, 89
Short Strangle strategy, 182	Bear Call Ladder strategy, 99, 109
Short Synthetic Future strategy, 276	exiting, 113
Synthetic Put strategy, 251	trading, 109–113
net debit	Bear Put, 95
Bear Call Ladder strategy, 110	exiting, 98
Bear Put Ladder strategy, 115	trading, 95–99
Bear Put spreads, 96	Bear Put Ladder strategy, 114
Bull Call Ladder strategy, 101	exiting, 118
Bull Call spreads, 91	trading, 114–118
Bull Put Ladder strategy, 105	Bull Call, 90
Calendar Call strategy, 58	exiting, 94
Calendar Put strategy, 71	trading, 91–94
Collar strategy, 242	Bull Call Ladder strategy
Covered Call strategy, 25	exiting, 103
Covered Short Straddle strategy, 48	trading, 100–103
Covered Short Strangle strategy, 53	Bull Put Ladder strategy, 104
Diagonal Call strategy, 65	exiting, 108
Diagonal Put strategy, 78	trading, 104–108
Guts strategy, 145	volatility strategy, 119–120
Long Box strategy, 288	Guts, 143
Long Call Butterfly strategy, 190	exiting, 147
Long Call Condor strategy, 199	trading, 144–147

volatility strategy (Contd.)
Short Call Butterfly, 148
exiting, 151
trading, 148–151
Short Call Condor, 157
exiting, 160
trading, 157–161
Short Iron Butterfly, 166
exiting, 169
trading, 166–169
Short Iron Condor, 170
exiting, 174
trading, 171–174
Short Put Butterfly, 152
exiting, 156
trading, 153–156
Short Put Condor, 161
exiting, 165
trading, 162–165
Straddle, 121
exiting, 126
trading, 122–126
Strangle, 127
exiting, 131
trading, 128–131

Strap, 137–138 exiting, 142 trading, 138–141 Strip, 132–133 exiting, 136 trading, 133–136

W-Z


wash sales (taxation), 295 writing calls, 4 puts, 4

X axis (creation of risk profile charts), 2

Y axis (creation of risk profile charts), 1 yields

Calendar Call strategy, 57–62 Calendar Put strategy, 70–75 Covered Put strategy, 84–88 Covered Short Straddle strategy, 46–51

Covered Short Strangle strategy, 52–56 Diagonal Call strategy, 64–69 Diagonal Put strategy, 77–84





In an increasingly competitive world, it is quality of thinking that gives an edge—an idea that opens new doors, a technique that solves a problem, or an insight that simply helps make sense of it all.

We work with leading authors in the various arenas of business and finance to bring cutting-edge thinking and best-learning practices to a global market.

It is our goal to create world-class print publications and electronic products that give readers knowledge and understanding that can then be applied, whether studying or at work.

To find out more about our business products, you can visit us at www.ftpress.com.